







Accelerated Adult Learning (Functional Literacy) Lesson 1-10 Flipchart





Improving Skills and Economic Opportunities for Cox's Bazar












Lesson 1 **Keeping Time**


Read and discuss the sentence.



We keep time with a clock.

keep	time	clock
------	------	-------

Tell the time on the clock

















Lesson 2 Days of the Week

Read and discuss the sentence.

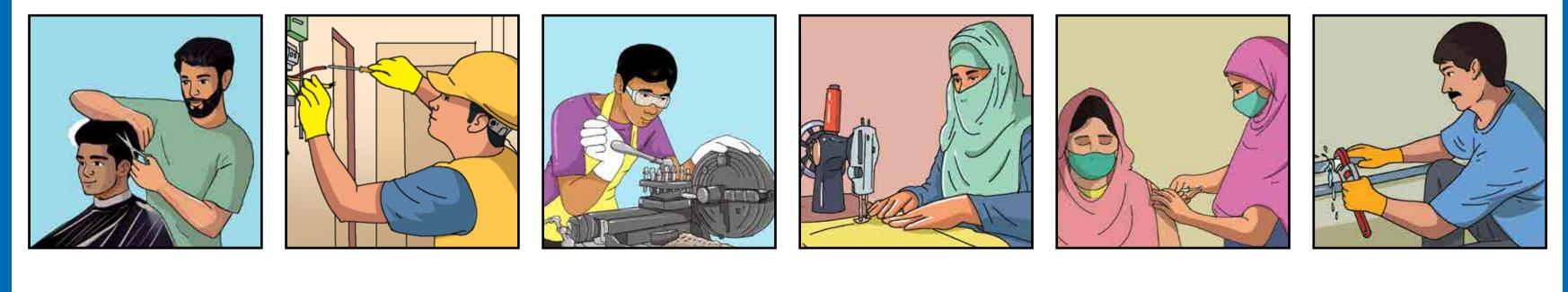
- 5	688	8-8-8-					
- 4					111	m	A T
		C/	ALEN	IDAF	2		
iday							
uay	Saturday	Sunday	Monday	Tuesday	Wednesday	Thursday	



There are seven days in a week.

seven	days	week
-------	------	------

Name the pictures and match them with the Words.



tailor mechanic barber health plumber electrician











Lesson 3 Months of the year

Read and discuss the sentence.

	1			7						5	1			E										1			į.	
		Je	1174	ua	11"Y	ŧ.			1	Fet)FIU	ar	y		1		м	ar	ch			r.		,	hpi	il.		
-	T	i W	6 7	m	m	80	84	Mo		We					MO	Ty	Me	Th	m	54	89		74	we	m	n	84	8a
1	2	4	Ļ,	4	多時	10	7	14		1444	1	2	0	4 11 18			-			2	9		2		4	\$		7
8	9	. 3	9 1	11	日接	20	14			E.	*		10	11		1	1	- E.		9	10	. 6			-			14
						21		100	20	52	10	10	74	10	18	100	30	-	12	10	20	38	10	13	18	- 18	20 37	23
		1					e	28.	27	28	29		-		28	20	27	-	29	50	0 10 17 26 91	- 1. M. P.	39					
			M	a)	,			1		j	lun						J	lurl;	y					A	Ja	uat		
	. We			m	Fr	da	3o	Mo	Th	1791a	Th	Pr	Se	ŝu	No	To	11/0	7b	Pr	2a	Su.	140	70	Mre	m	Fr	50	da
		13		3									1		3	2	3				7				1	2	2	
Ð	7				10	11			- 4	5	0	7							12		18	6		1			-10	19
78		6.9			12		19	10	-			- 94			15	192		-11	- 22		21	72	12	14		10		92
28	-	3	e d			20	<i>.</i>	17 24	調査	77 20		21	32 29	10	22	20 30	34 31		56	17	20	19 29					24 31	-10
	-	icț	yin,	eartr	ıbı	er				00	to	bei	r,			N	lov	-en	nbe	or			() esc	æп	nba	ar:	
	- 71	i) w	. 1	lin i	Rt.	6e	50	Mo	To	We	75	1	50	50	No	Te	100	Th	pr-	-34	50		70	Min	m	11	15a	der.
							1.4			2							-100.00						n de					3
2	. 9	. 02		8	100	7		2		- ē	10	The second		19	31	5		7		ġ.	10	12	3	4	E.		7	
9	1.1	÷.		- C	10	-	198	14	10		17	- C		20	11	182	10/67	14	1.00	10		Q	18	28	经	60	10.000	-
18		. 11				21		31	22			15			10	199		1		E		16	2.0	1000			21	
				_	27	20	10.00	38	20	2134	37				10	TRACT	22		29	19.00		33	-	1993	-	1000	28	1000

There are twelve months in a year.

twelve months year

Name the pictures and match them with the Words.



tailor mechanic mason barber health carpenter





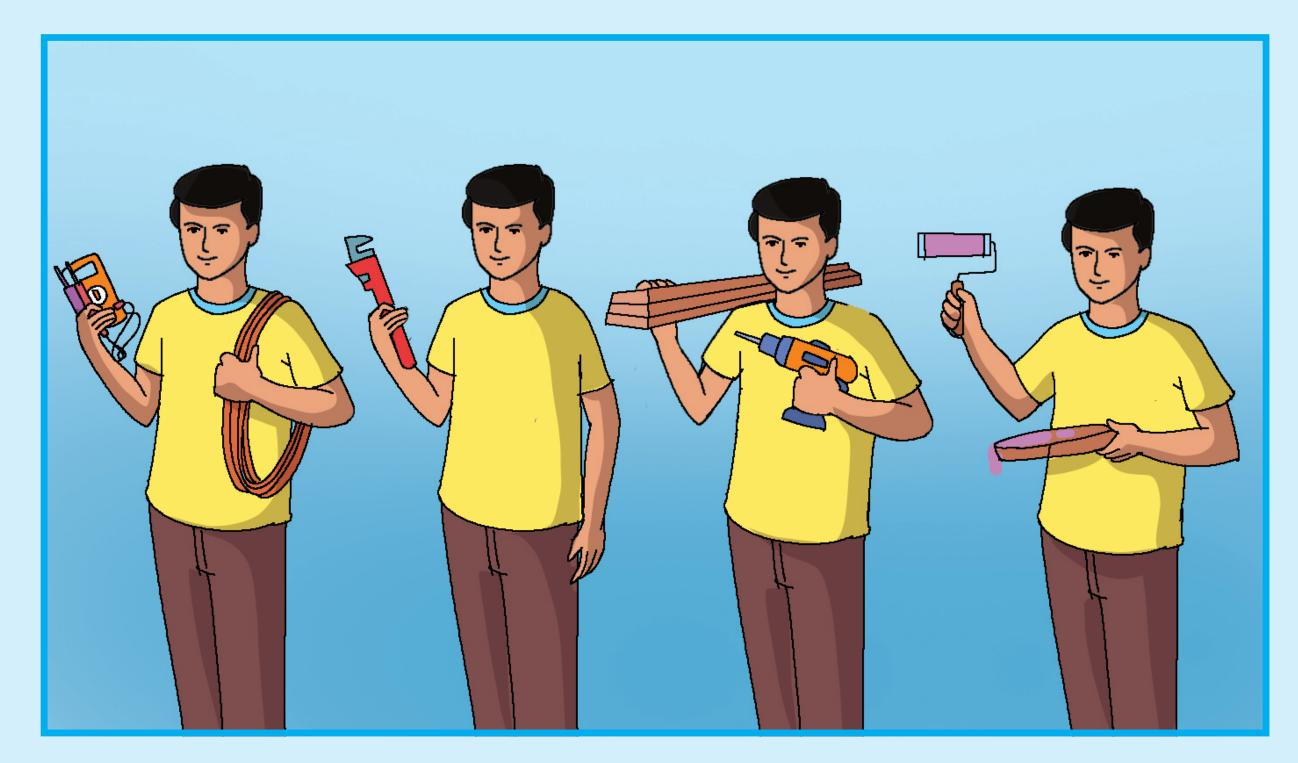






Lesson 4 Skills for Trades


Read and discuss the sentence.



Different trades need different skills.

trades	need	different	skills
--------	------	-----------	--------

Name the pictures and match them with the Words.



tailor mechanic barber plumber craftsperson food











Lesson 5 **Tools for Trades**

Read and discuss the sentence.



Name the pictures and match them with the Words.



food health electrician carpenter craftsperson mason worker processor


















Lesson 6 Training for Trades


Read and discuss the sentence.



Different trades need different training.

training

Name the pictures and match them with the Words.



mechanic electrician craftsperson carpenter mason plumber
















Lesson 7 A Barber's Skills

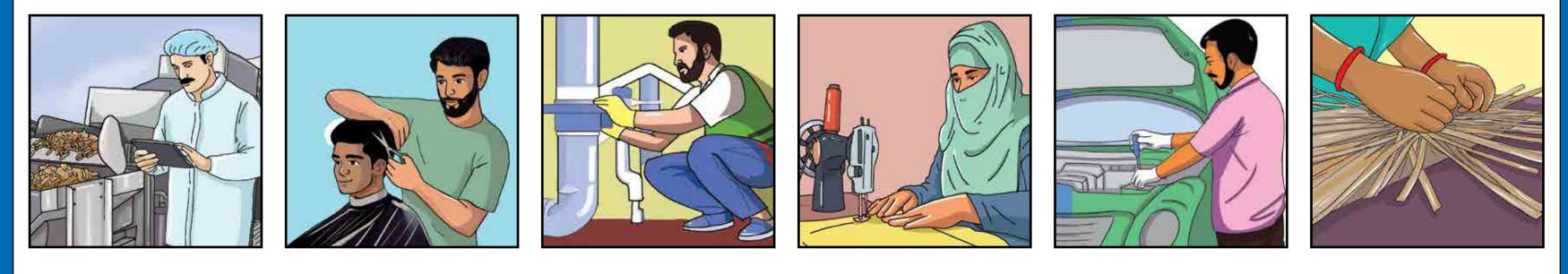
Read and discuss the sentence.



A barber cuts hair and has many skills.

barber hair skills

Name the pictures and match them with the Words.













Lesson 8 A Barber's Tools


Read and discuss the sentence.



Barbers use scissors, combs, and razors.

scissors combs ra	ors
-------------------	-----

Name the pictures and match them with the Words.













Lesson 9 **A Barber's Story**


Read and discuss the sentence.

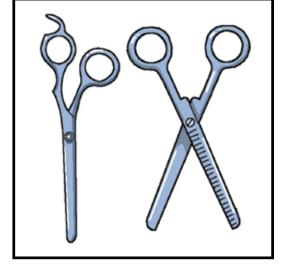



Name the pictures and match them with the Words.













craftsperson tailor scissors barber combs razors















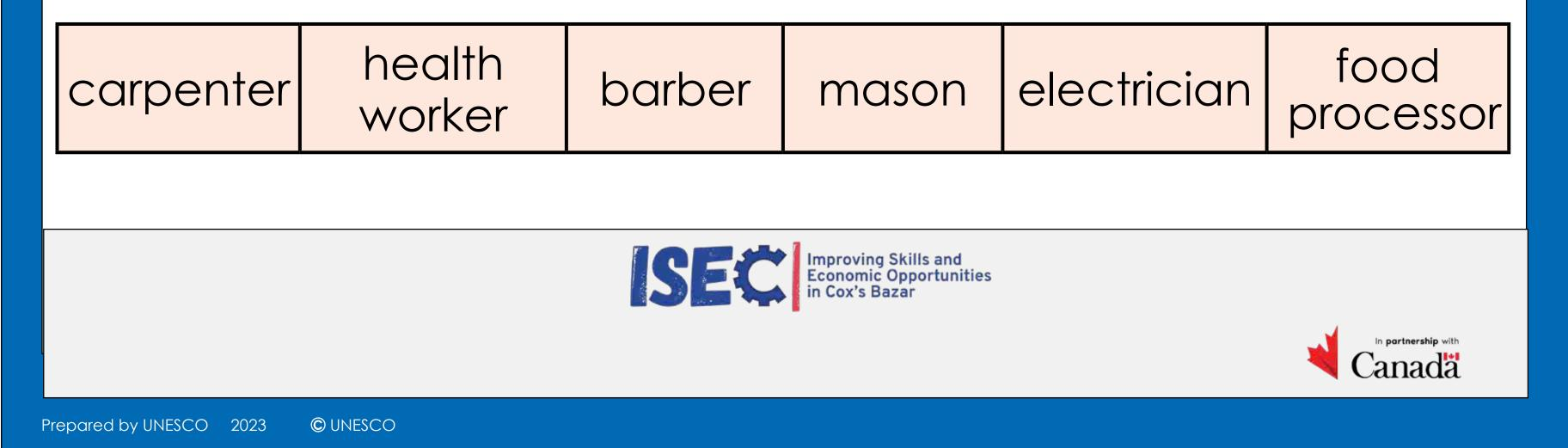
Lesson 10 Review

Read and discuss the sentence.



Mizan started a new barbershop.







2







Accelerated Adult Learning (Functional Literacy) Lesson 11-20 Flipchart







Improving Skills and Economic Opportunities for Cox's Bazar











Lesson 11 **A Tailor's Skills**

Read and discuss the sentence.



Name the pictures and match them with the Words.



scissors tailor plumber combs Imechanic razors





© UNESCO Prepared by UNESCO 2023



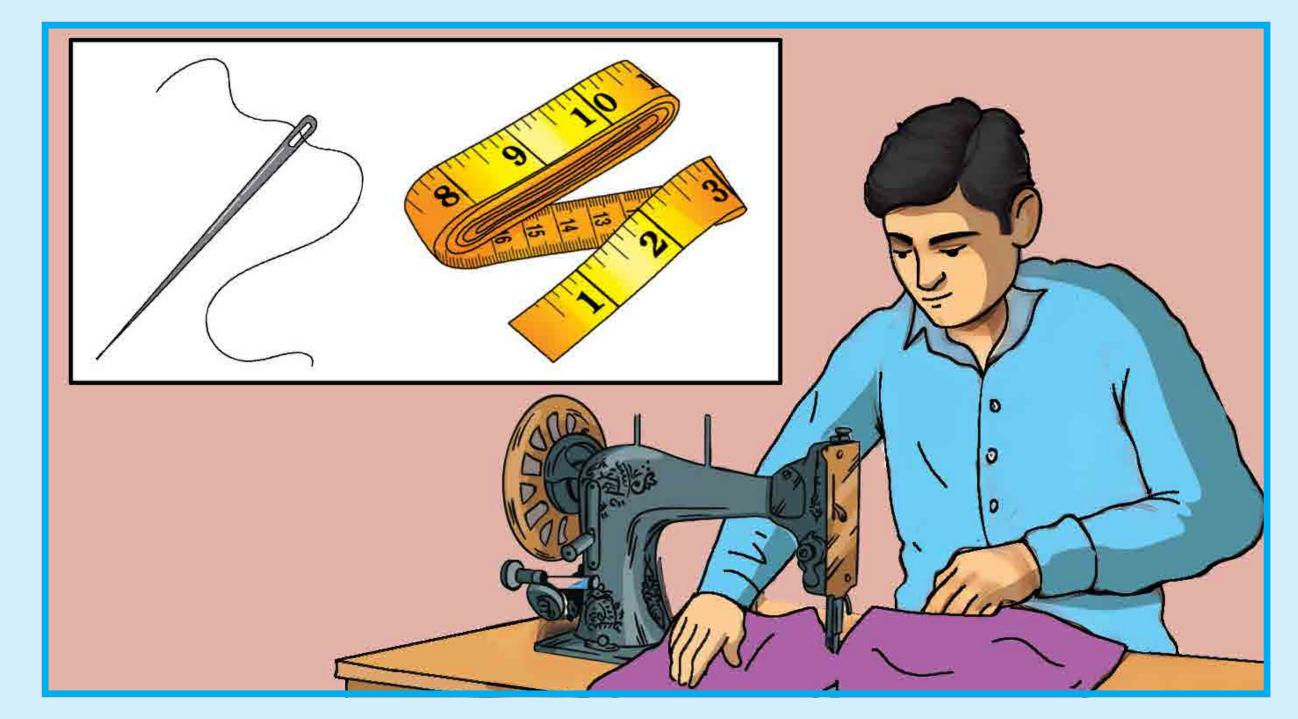






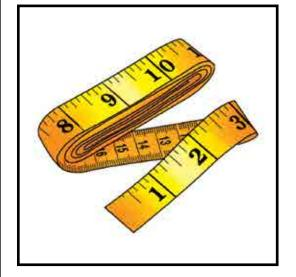
Lesson 12 A Tailor's Tools

Read and discuss the sentence.



Tailors use needles, measuring tapes and sewing machines.

needles measuring tapes sewing machines

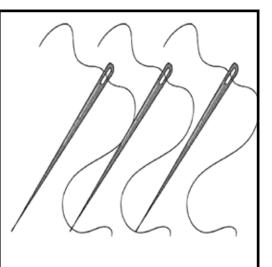


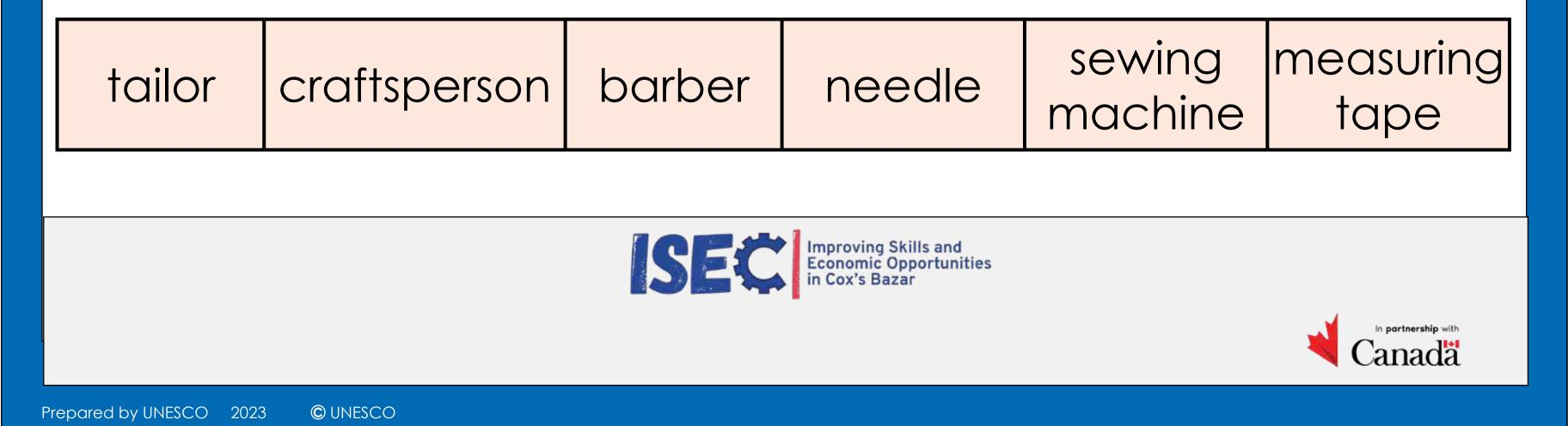





















Lesson 13 **A Tailor's Story**


Read and discuss the sentence.



Hotiza is a master tailor.

master tailor

Name the pictures and match them with the Words.



A	



tape

carpenter

needle



tailor



machine

worker










Lesson 14 A Carpenter's Skills

Read and discuss the sentence.



Hamid cuts wood in different sizes.

wood sizes



				Гарс	
		ISE ¢	Improving Skills and Economic Opportunities in Cox's Bazar		
Prepared by UNESCO 2023	3 © UNESCO				









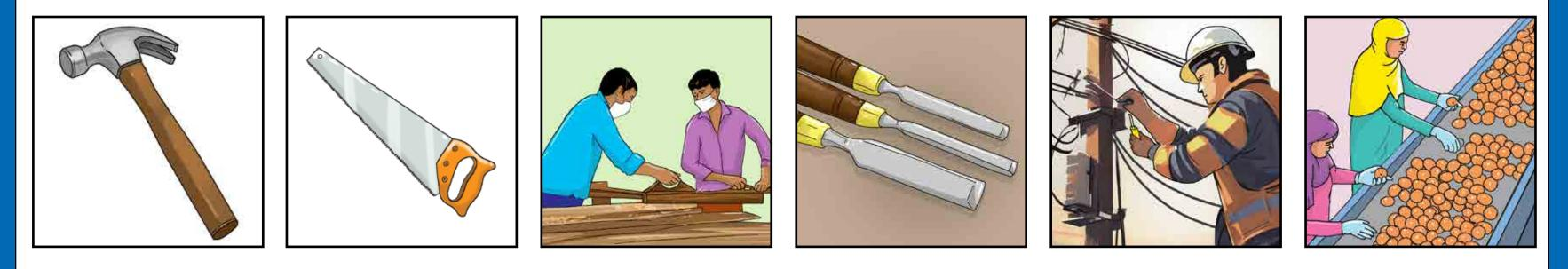
Lesson 15 A Carpenter's Tools


Read and discuss the sentence.



A carpenter uses a hammer, a saw and a chisel.

|--|















Lesson 16 A Carpenter's Story


Read and discuss the sentence.



Esa is a skilled carpenter.

skilled carpenter

Name the pictures and match them with the Words.



tailor saw hammer carpenter mechanic chisel







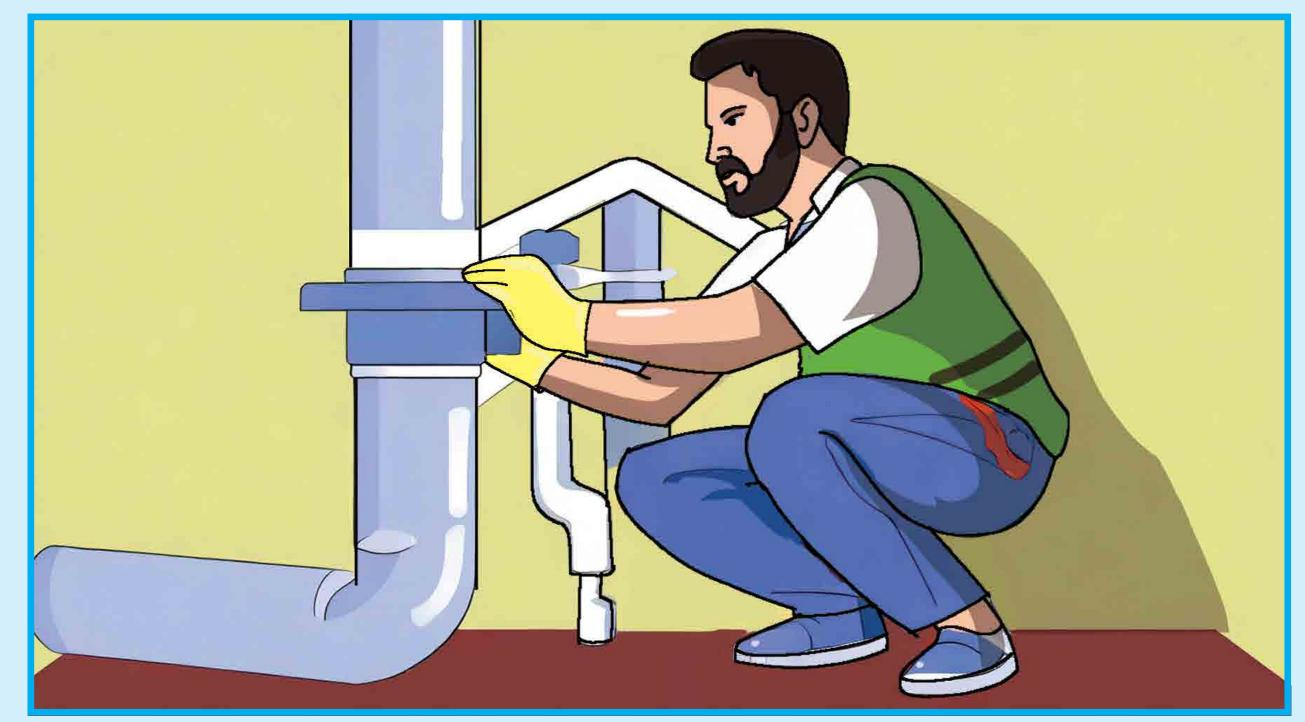






Lesson 17 A Plumber's and a Pipefitter's Skills

Read and discuss the sentence.



A plumber and a pipefitter have many of the same skills.

plumber

pipefitter

Name the pictures and match them with the Words.














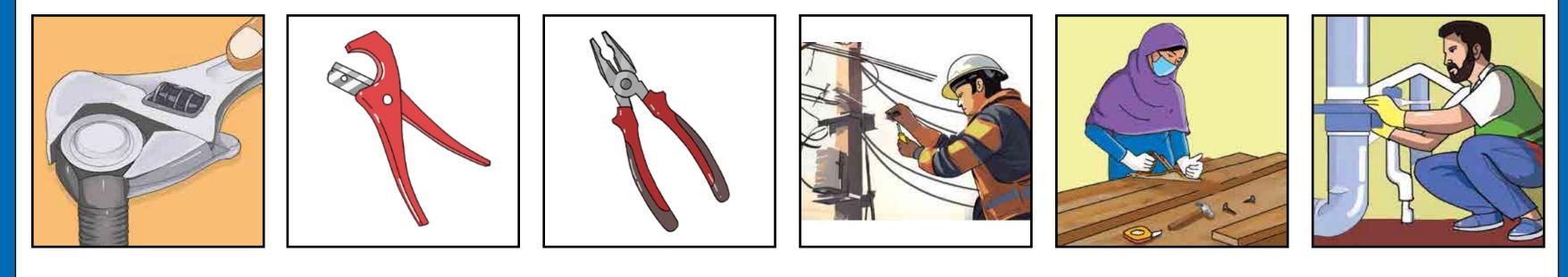
Lesson 18 A Plumber's and a Pipefitter's Tools

Read and discuss the sentence.



Plumbers and pipefitters use wrenches, pliers and pipe cutters.

wrenches	pliers	pipe cutters
----------	--------	--------------













Lesson 19 **A Plumber's Story**

Read and discuss the sentence.



Idris installs water pipes and drain pipes.

installs water drain

Name the pictures and match them with the Words.

health	 . •1	pipe	



pipe









Lesson 20 Review

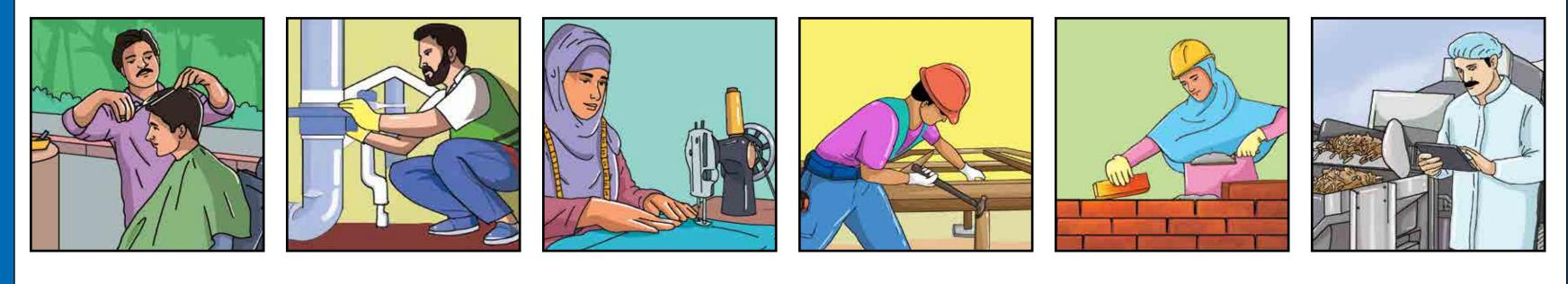
Read and discuss the sentence.



Tradespeople have different skills for different trades.

different skills trades

Name the pictures and match them with the Words.



mason | plumber | carpenter | barber | food | tailor

					processor		
--	--	--	--	--	-----------	--	--















Accelerated Adult Learning (Functional Literacy) Lesson 21-30 Flipchart





Improving Skills and Economic Opportunities for Cox's Bazar











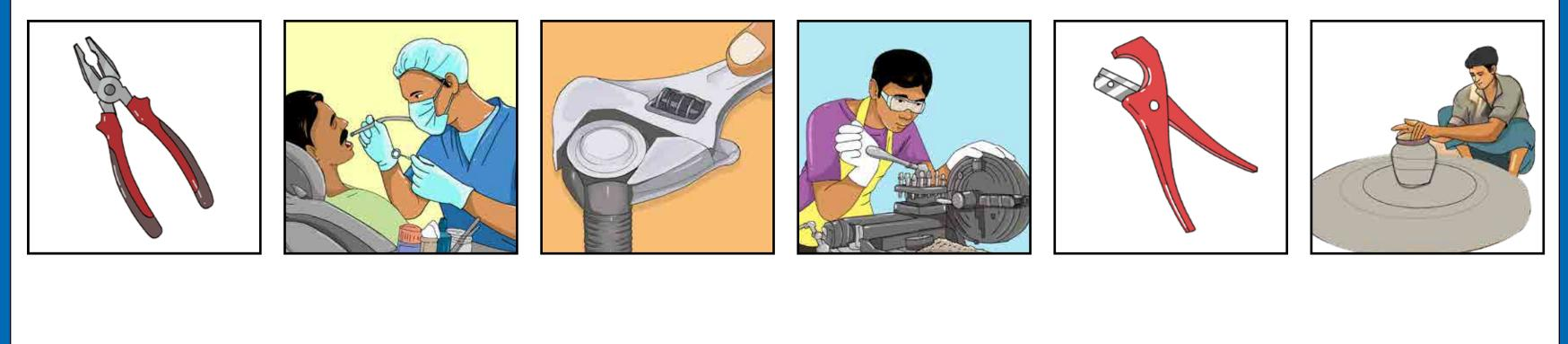
Lesson 21 A Community Health Worker's Skills

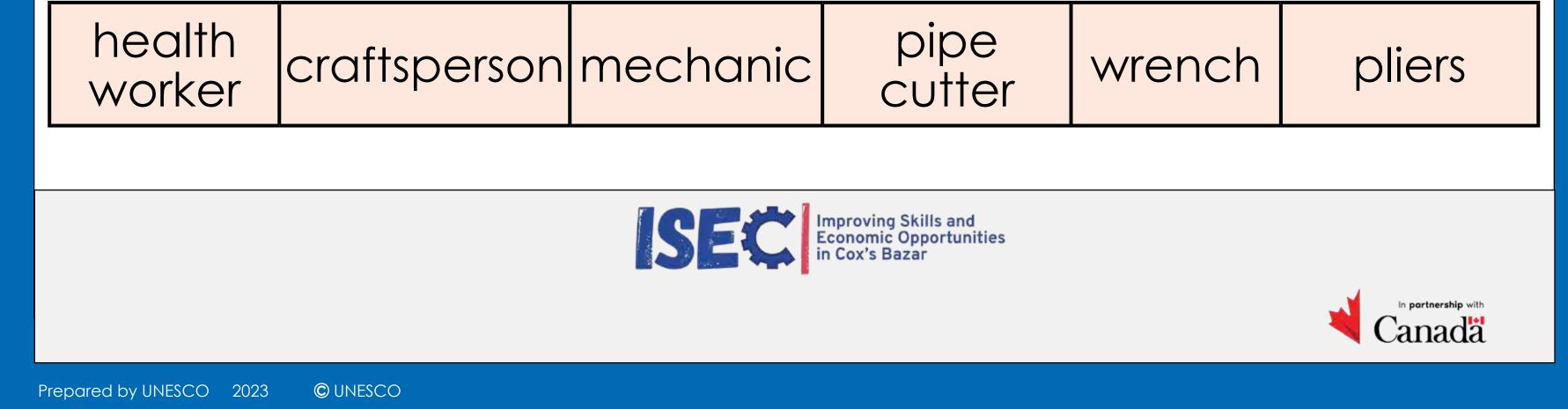
Read and discuss the sentence.



Jasmin works at the health center and in the community.

health center community







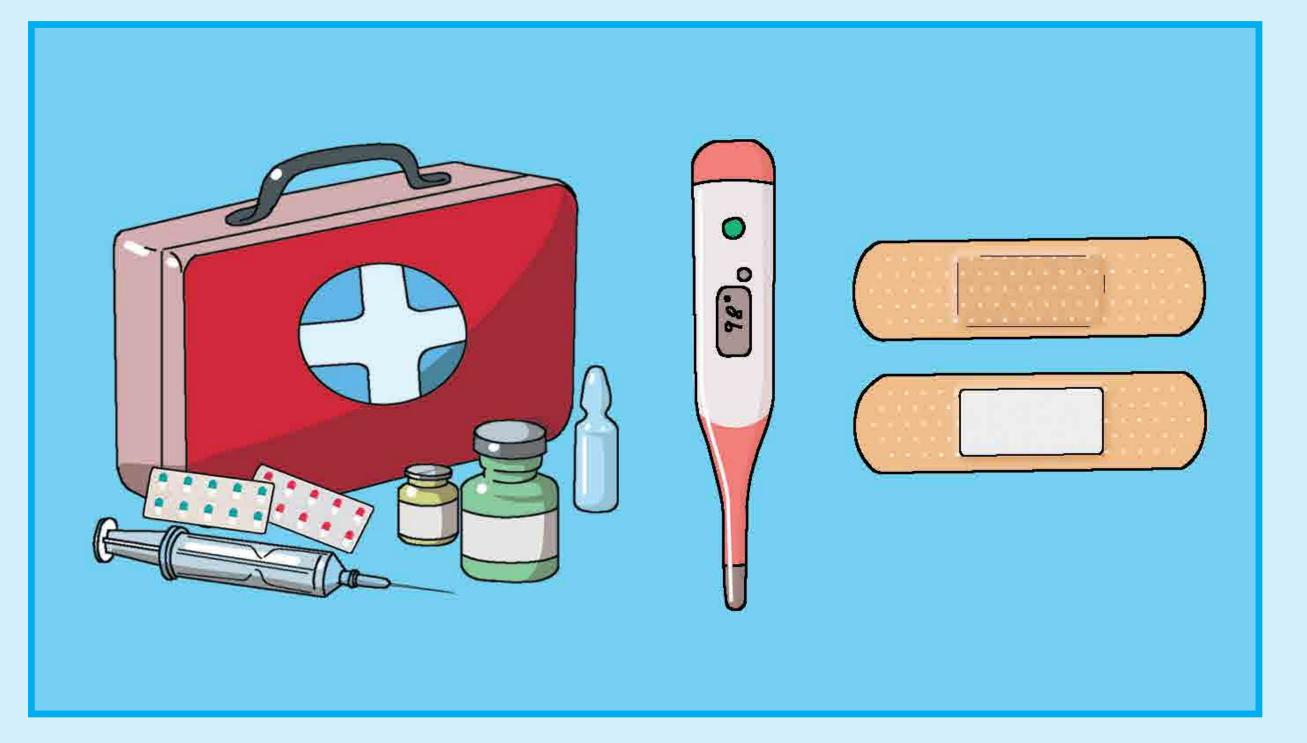






Lesson 22 A Community Health Worker's Kit

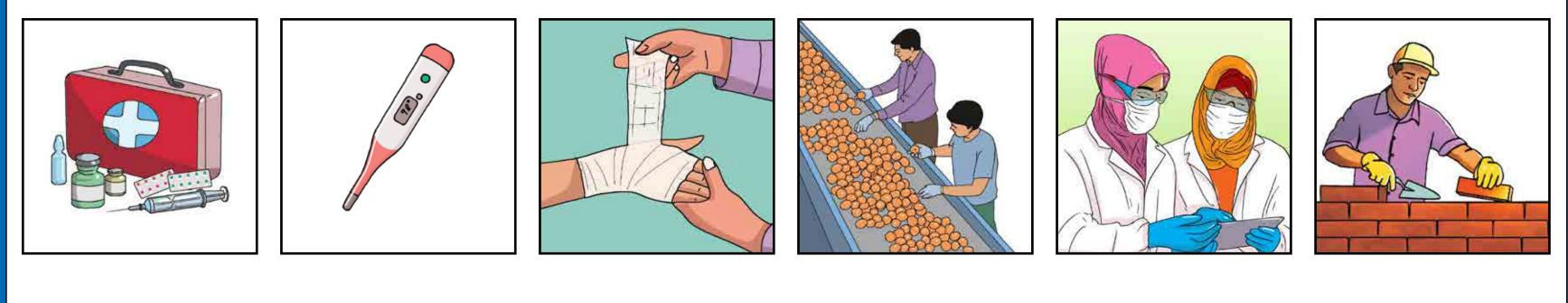
Read and discuss the sentence.



Jasmin has a first aid kit with a thermometer and bandages.

first aid kit thermometer bandages

Name the pictures and match them with the Words.



health first aid kit thermometer bandages mason food









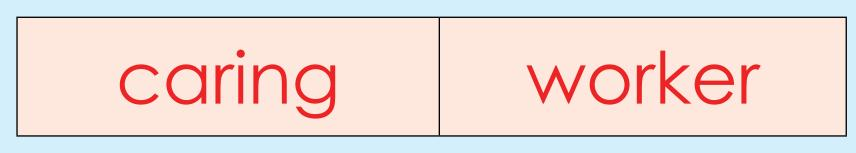


Lesson 23 A Community Health Worker's Story

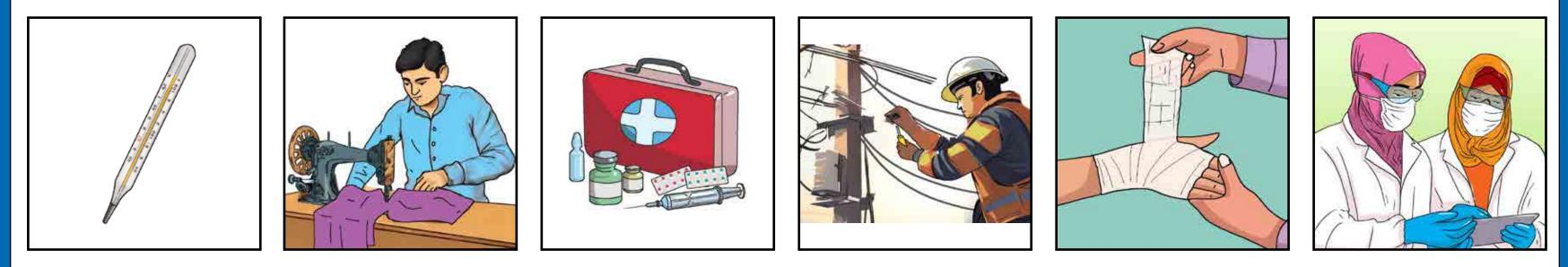
Read and discuss the sentence.



Jasmin is a caring community health worker.



Name the pictures and match them with the Words.



electrician first aid kit bandages tailor health worker thermometer











Lesson 24 A Mechanic's Skills

Read and discuss the sentence.



There are many different mechanics with different skills.

many different mechanics

Name the pictures and match them with the Words.



mechanic thermometer carpenter first aid kit barber bandages

	ISEC Improv Econor in Cox's	ing Skills and nic Opportunities s Bazar	
			In partnership with Canada









Lesson 25 A Mechanic's Tools

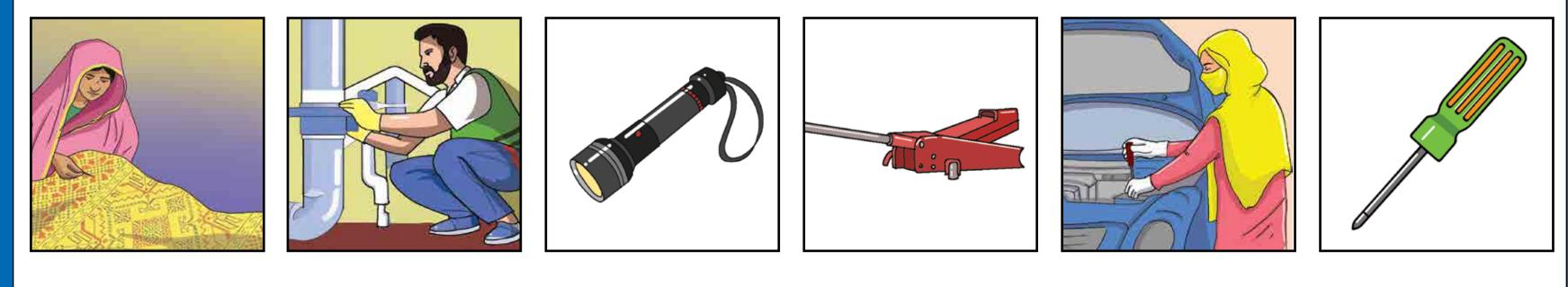
Read and discuss the sentence.



Many mechanics use a screwdriver, a torch and a jack.



Name the pictures and match them with the Words.



Imechanic screwdriver torch iack plumber craftsperson

			JUCK		Cransperson
			Improving Skills and		
		ISE ¢	Improving Skills and Economic Opportunities in Cox's Bazar	5	
L					









Lesson 26 A Mechanic's Story

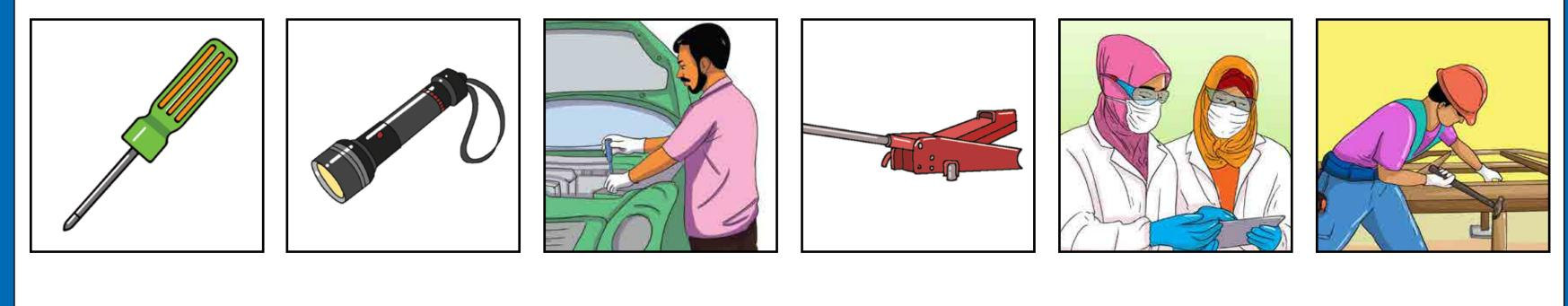
Read and discuss the sentence.



Zubair is a helpful and kind stove mechanic.

helpful kind stove

Name the pictures and match them with the Words.



mechanic health torch jack carpenter screwdriver











Lesson 27 A Craftsperson's Skills

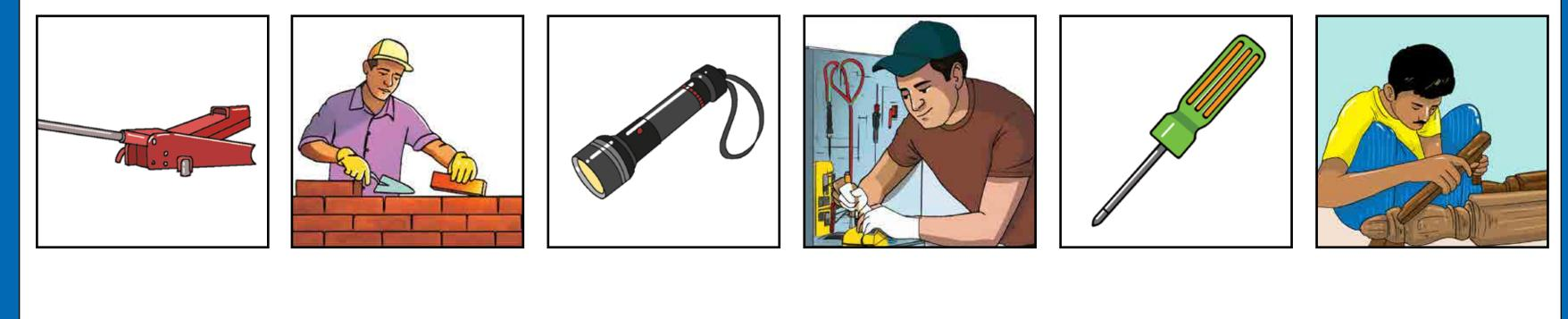
Read and discuss the sentence.



There are many different craftspeople with different skills.

many different craftspeople

Name the pictures and match them with the Words.



craftsperson torch electrcian screwdriver mason

jack











Lesson 28 A Craftsperson's Tools

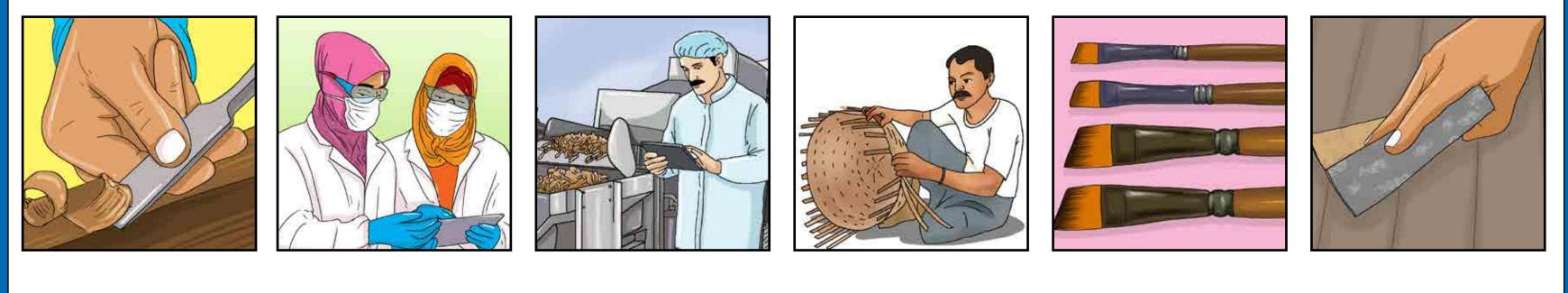
Read and discuss the sentence.




Many craftspeople need sandpaper, chisels and brushes.

craftspeople sandpaper chisels brushes

Name the pictures and match them with the Words.



craftsperson chisel sandpaper brush health food











Lesson 29 A Craftsperson's Story

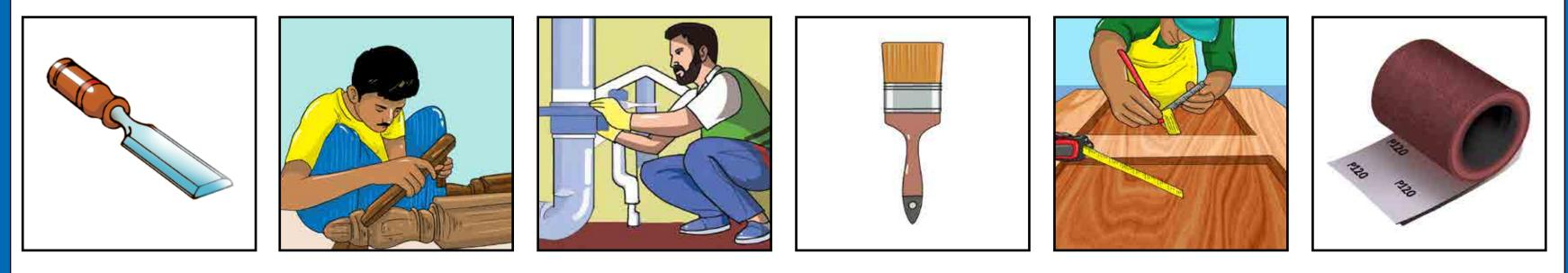
Read and discuss the sentence.



Omar sells block printed clothes in the market.

block	printed	clothes
-------	---------	---------

Name the pictures and match them with the Words.



carpenter plumber chisel sandpaper brush craftsperson












Lesson 30 Review

Read and discuss the sentence.



Mechanics and craftspeople have different skills.

mechanics

craftspeople

Name the pictures and match them with the Words.



craftsperson health mechanic carpenter mason electrician





2







Accelerated Adult Learning (Functional Literacy) Lesson 31-40 Flipchart





Improving Skills and Economic Opportunities for Cox's Bazar












Lesson 31 Masons' and Bricklayers' Skills


Read and discuss the sentence.



Masons and bricklayers have many of the same skills.

masons	bricklayers
--------	-------------














Lesson 32 A Bricklayer's Tools


Read and discuss the sentence.



A bricklayer uses a trowel, a wire brush and a brick hammer.

trowel wire brush brick hammer













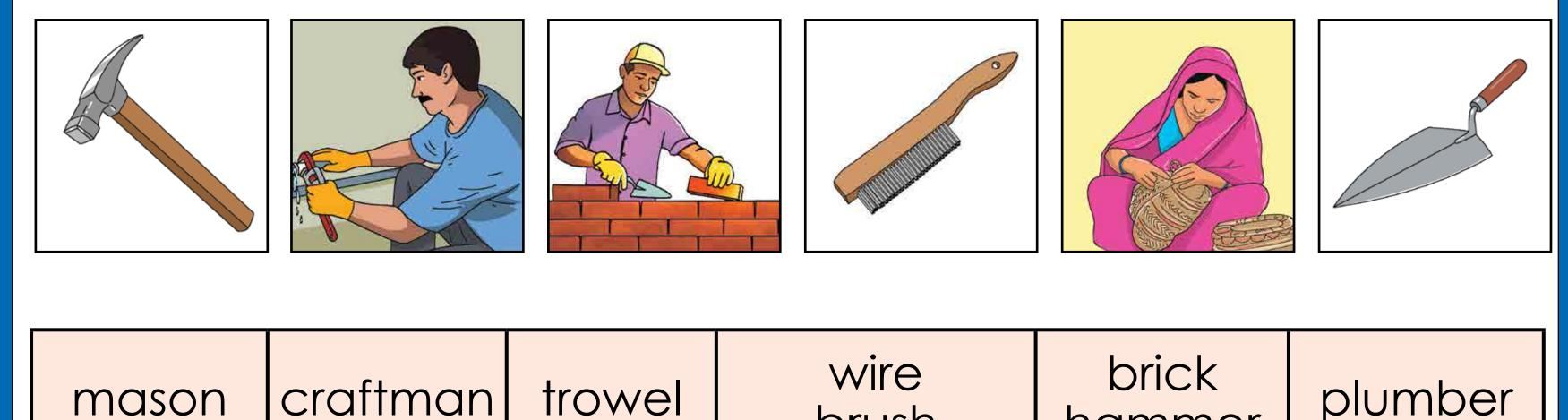
Lesson 33 A Bricklayer's Story


Read and discuss the sentence.



Alom wears gloves and a helmet to keep safe.

gloves helmet safe














Lesson 34 A Food Processor's Skills

Read and discuss the sentence.



Food processors need different skills to process food.

food processors process













Lesson 35 A Food Processor's Tools

Read and discuss the sentence.



Food processors may use a grinder, a frying pan and a knife.

grinder frying pan knife

Name the pictures and match them with the Words.



food frying pan knife grinder mechanic carpenter












Lesson 36 A Food Processor's Story

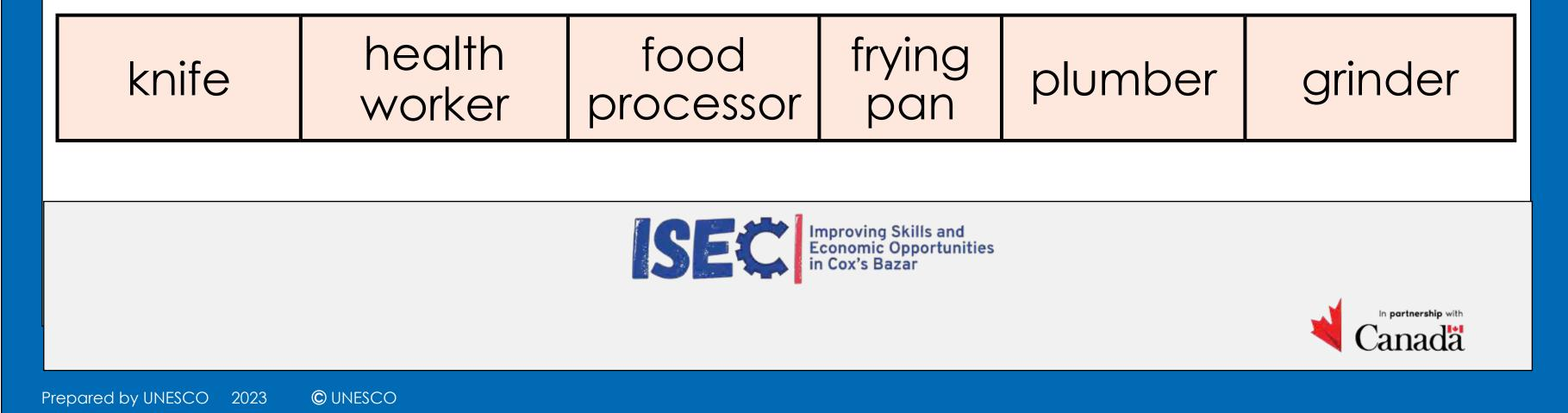
Read and discuss the sentence.



Roshmin wants to have a dry fruit trade business.

fruit trade business













Lesson 37 An Electrician's Skills

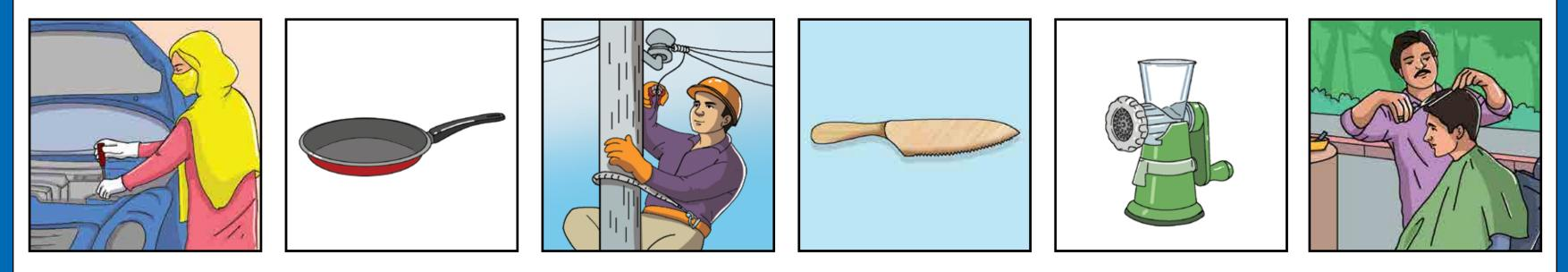
Read and discuss the sentence.



An electrician fits and repairs wiring and sockets.

electrician	wiring	sockets
-------------	--------	---------

Name the pictures and match them with the Words.



lelectrcian knife arinder frving pan barber mechanic

		ginaci					
ISEC Improving Skills and Economic Opportunities in Cox's Bazar							
					In partnership with Canada		









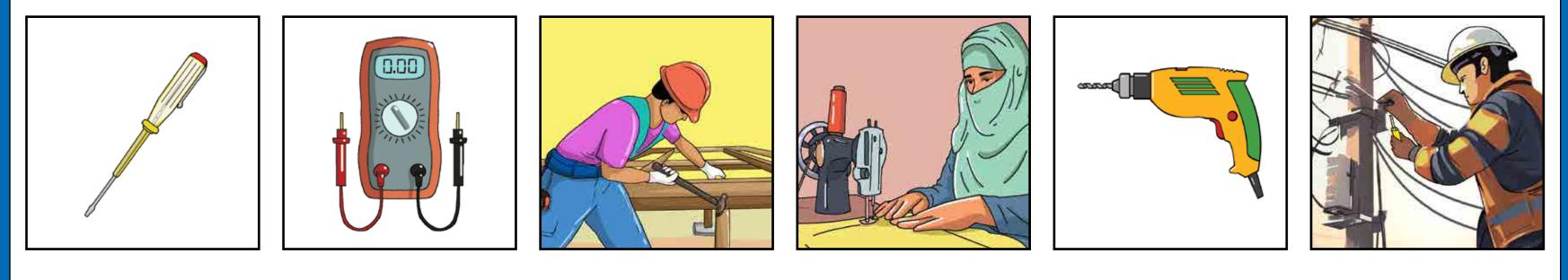
Lesson 38 An Electrician's Tools

Read and discuss the sentence.



An electrician uses a voltmeter, a tester and a drill.

Name the pictures and match them with the Words.



electrician voltmeter tailor drill tester carpenter

	CICCIICIAI	VOITTICTCI	TONOT	Griii		Carpenter	
	ICE Improving Skills and Economic Opportunities						
				Improving Skills and Economic Opportun in Cox's Bazar	itles		
Pr	epared by UNESCO 2023 © l	JNESCO					



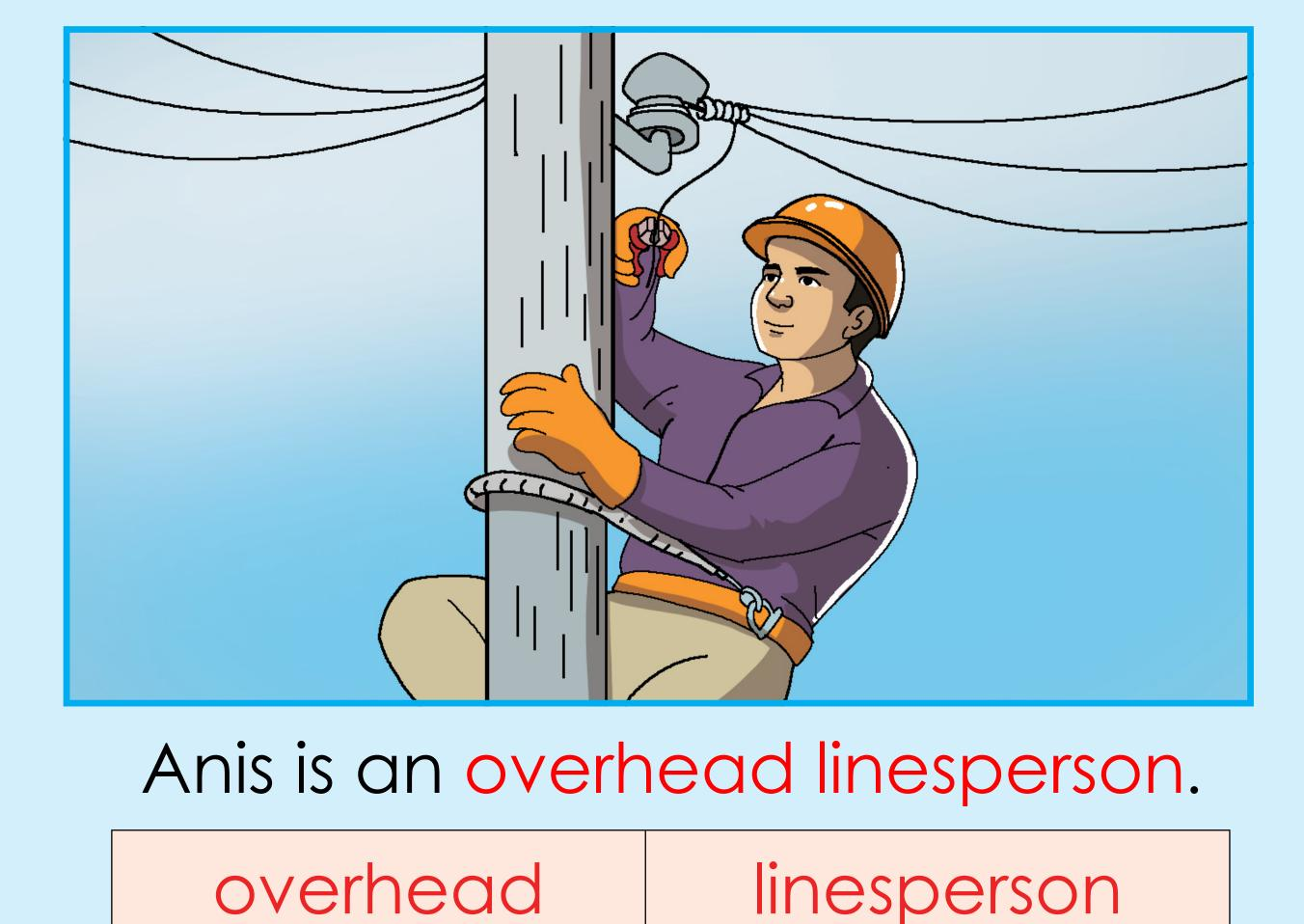







Lesson 39 An Electrician's Story

Read and discuss the sentence.



Name the pictures and match them with the Words.



electrician tester mason craftsman voltmeter drill












Lesson 40 Review

Read and discuss the sentence.



Different tradespeople need different skills and tools.

tradespeople skills tools



barber	tailor	carpenter	plumber	community health worker
craftsperson	mason	food	electrician	mechanic

	craftsperson	mason	processor	electrician	mechanic		
	Inproving Skills and Economic Opportunities in Cox's Bazar						
					In partnership with Canada		
Prep	pared by UNESCO 2023 © UNE	SCO					