







# Accelerated Adult Learning (Basic Literacy) Lesson 1-10 Flipchart















# Lesson 1 Literacy and Livelihood Skills


Name the letter and its sound.

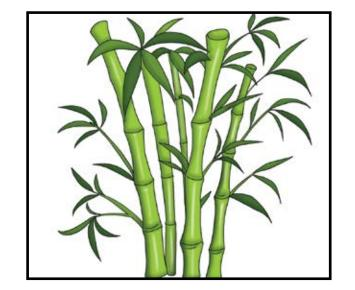


Father made an airplane.

airplane a A




















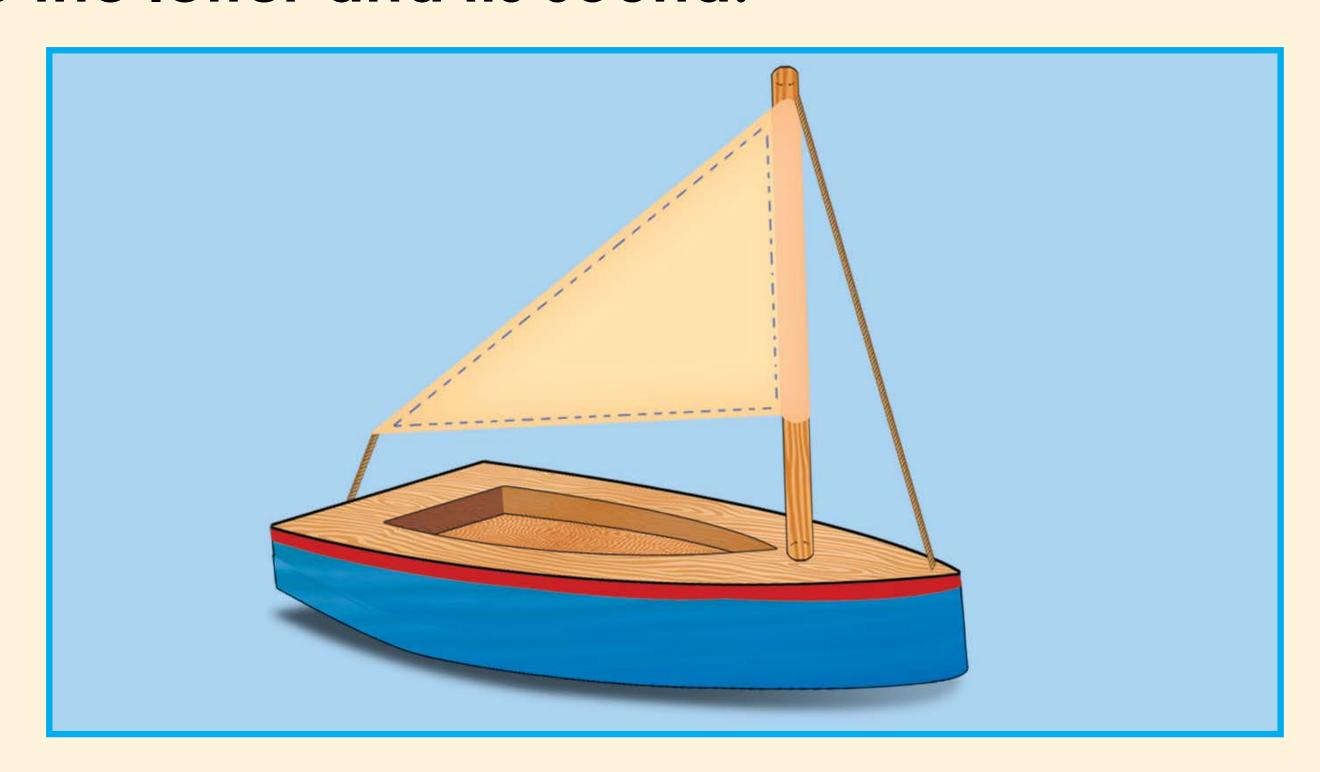






# Lesson 2 Carpentry

Name the letter and its sound.

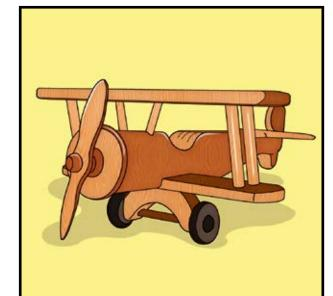



Mother made a boat.

boat b B

## Name the pictures and match them with the letters.











A B C a b c














# Lesson 3 Toys and Play

Name the letter and its sound.




Sister made a car.

Car


Name the pictures and match them with the letters.











B C D b C







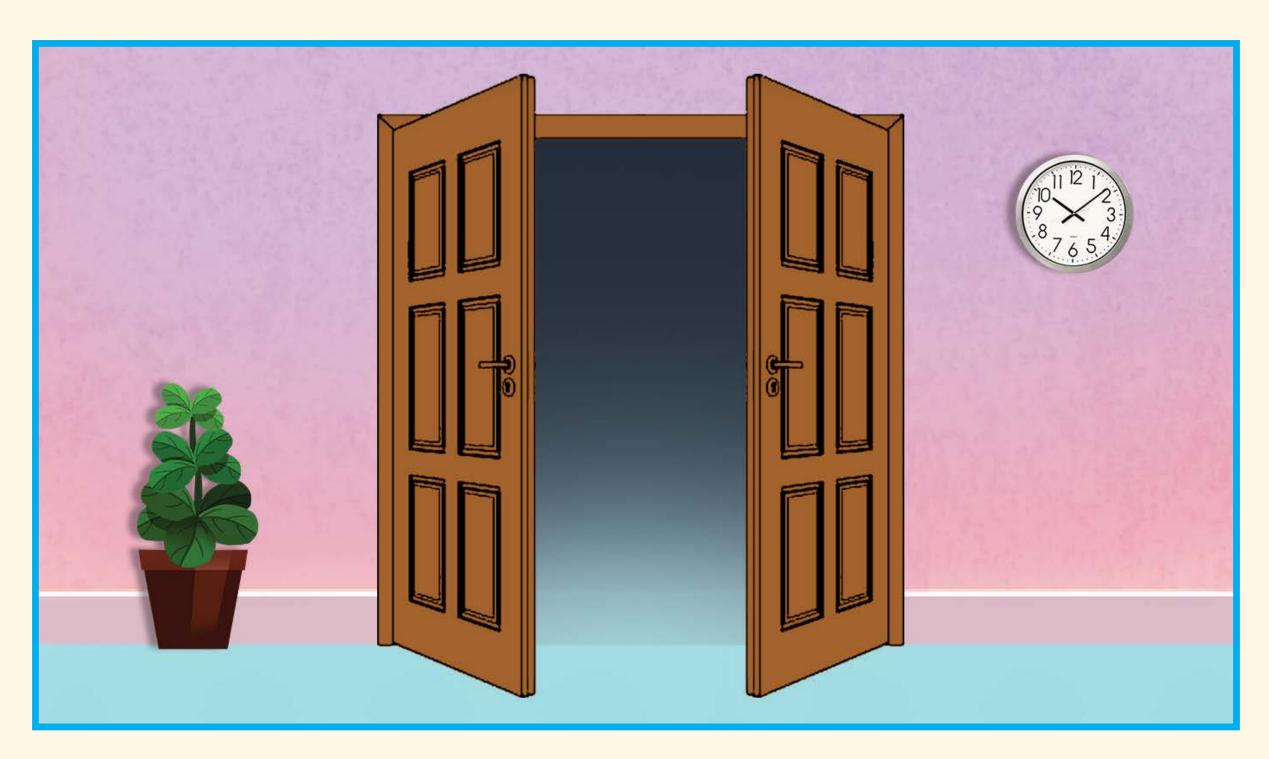







# Lesson 4 Self Employment

Name the letter and its sound.



A carpenter made this door.


door d D
























# Lesson 5 Eggs and Nutrition

Name the letter and its sound.



This is a quail egg.


egg e E

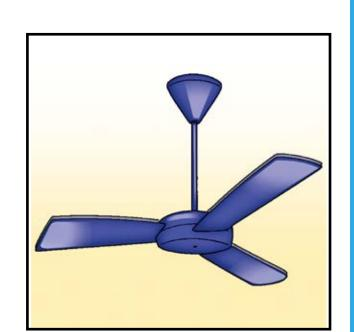
Name the pictures and match them with the letters.











D E F d e f














# Lesson 6 Handicrafts


Name the letter and its sound.




Asma made a fan.

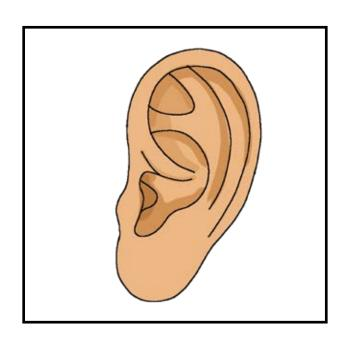
fan f F


Name the pictures and match them with the letters.











E F G e 9














# Lesson 7 Milk


Name the letter and its sound.




A goat gives milk and meat.


goat G

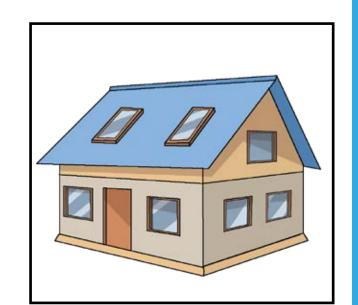
# Name the pictures and match them with the letters.











FGHGH9h













# Lesson 8 Carpentry and Trades

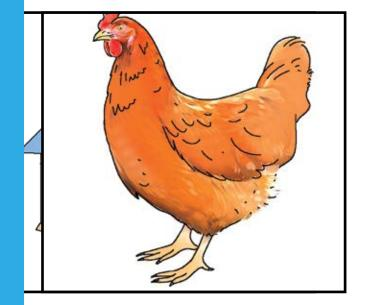
Name the letter and its sound.




A carpenter made this house.


house h H


Name the pictures and match them with the letters.











G H I 9 h












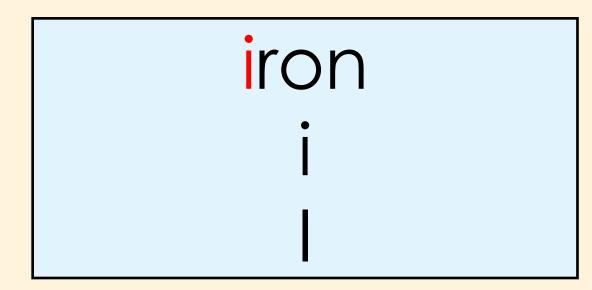


# Lesson 9 Laundry

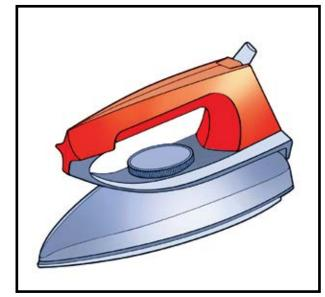
Name the letter and its sound.




I use an iron to iron clothes.













	•	_		•	•
			h		
			1 1	•	J













# Lesson 10

# Review


Name the letter and its sound.





I use a bag for shopping.

	bag	
b	a	9
	bag	

Name the pictures and match them with the Letters.





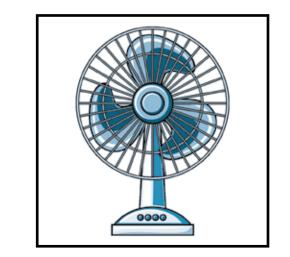







ABCDEabcde









F G H I g h













# Accelerated Adult Learning (Basic Literacy) Lesson 11-20 Flipchart













# Lesson 11 Fruit

Name the letter and its sound.

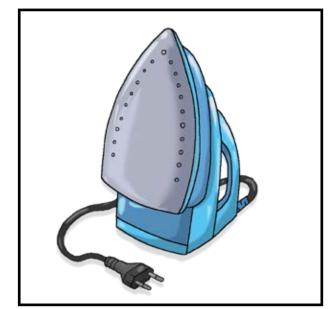


Asma made apple jam.


jam j J

## Name the pictures and match them with the letters.











I J K i j k














# Lesson 12 Tea Sellers

#### Name the letter and its sound.



We need a kettle to make tea.

kettle k K


## Name the pictures and match them with the letters.











J K L j k l















# Lesson 13 Masonry

Name the letter and its sound.




The mason used a ladder.


ladder I L











K	M	k	m














# Lesson 14 Mat Making

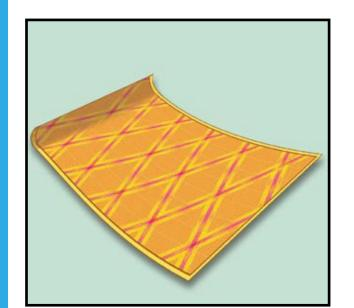
Name the letter and its sound.

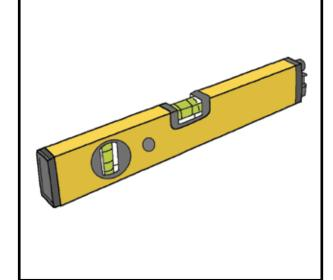


Father weaved a mat.

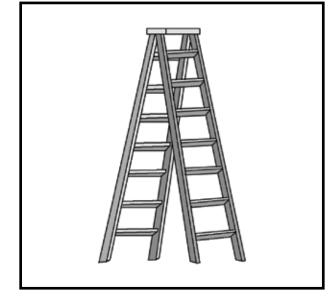
mat m M

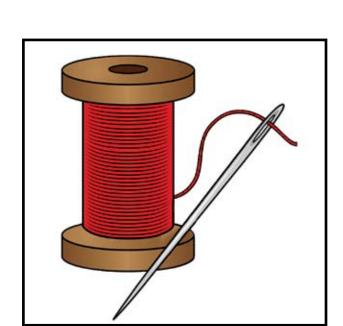
Name the pictures and match them with the letters.











L M N I m













# Lesson 15 Sewing

Name the letter and its sound.




Mother has a needle for sewing.

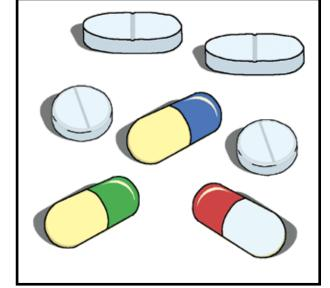
needle


n

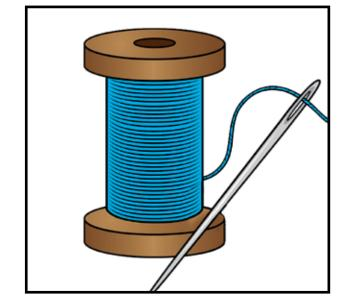
V

## Name the pictures and match them with the letters.











M N O m o











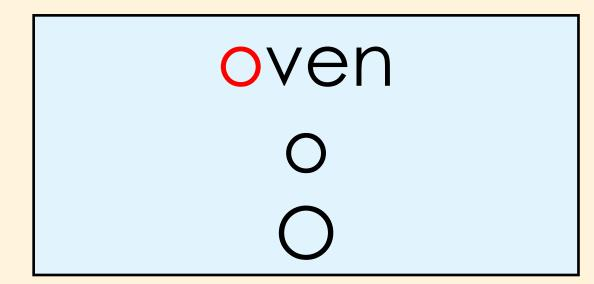


# Lesson 16 Saving Trees

Name the letter and its sound.





We do not cook on a mud oven.





## Name the pictures and match them with the letters.











N O P n o p













# Lesson 17

# Fruit Trees


Name the letter and its sound.




Rahim planted a papaya tree.


papaya p P


## Name the pictures and match them with the letters.











O P Q P 9














# Lesson 18 Poultry Rearing


Name the letter and its sound.




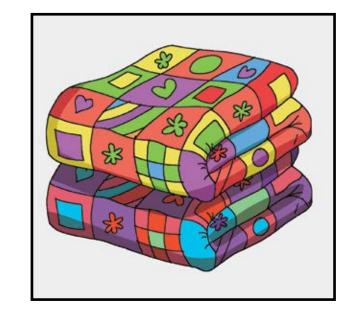
It is easy to raise quails.


quails q Q


## Name the pictures and match them with the letters.











P Q R P T







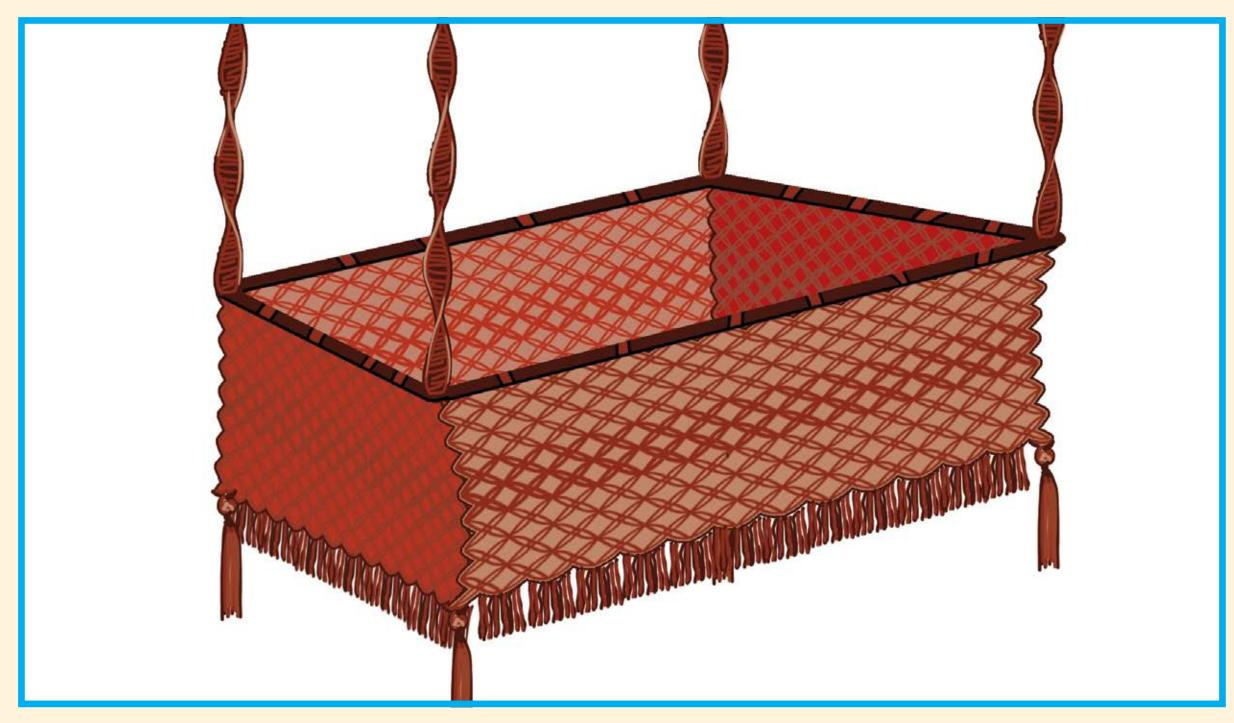







# Lesson 19 Cradles


Name the letter and its sound.





Asma made a cradle with rope.


rope r R











	R	S	Q	r	S
<b>X</b>		<b>9</b>		•	













# Lesson 20

# Review


Name the letter and its sound.

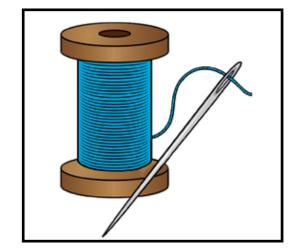


We cook with an iron pan.

	pan	
p	a	n
	pan	

## Name the pictures and match them with the letter.














J K L M N j k l m n









O P Q R o P q r













# Accelerated Adult Learning (Basic Literacy) Lesson 21-30 Flipchart













# Lesson 21 A Carpenter's Tools

Name the letter and its sound.




I cut wood with a saw.


saw

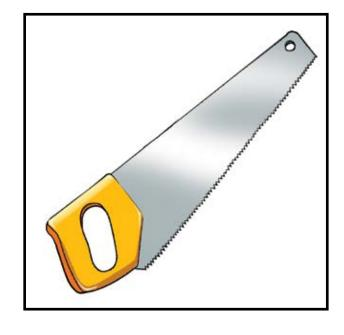
Ç


## Name the pictures and match them with the letters.











R S T r S t













# Lesson 22 Growing Vegetables


Name the letter and its sound.

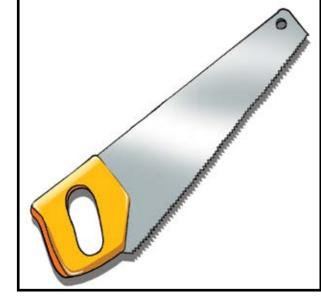


It is easy to grow tomatoes.


tomato t

#### Name the pictures and match them with the letters.











S T U S T U







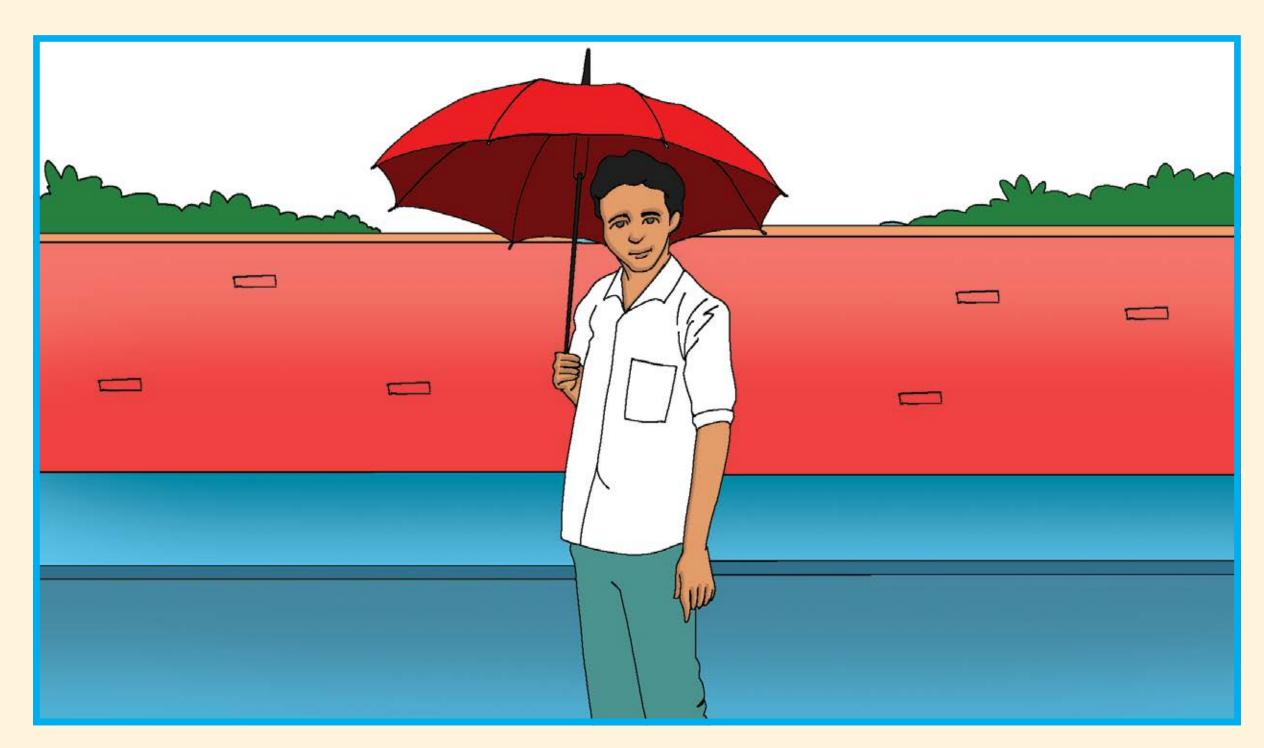







# Lesson 23 Umbrella Decorations


Name the letter and its sound.



I have a red umbrella.

umbrella U U











	V	+	U	V
•	<b>V</b>	•		









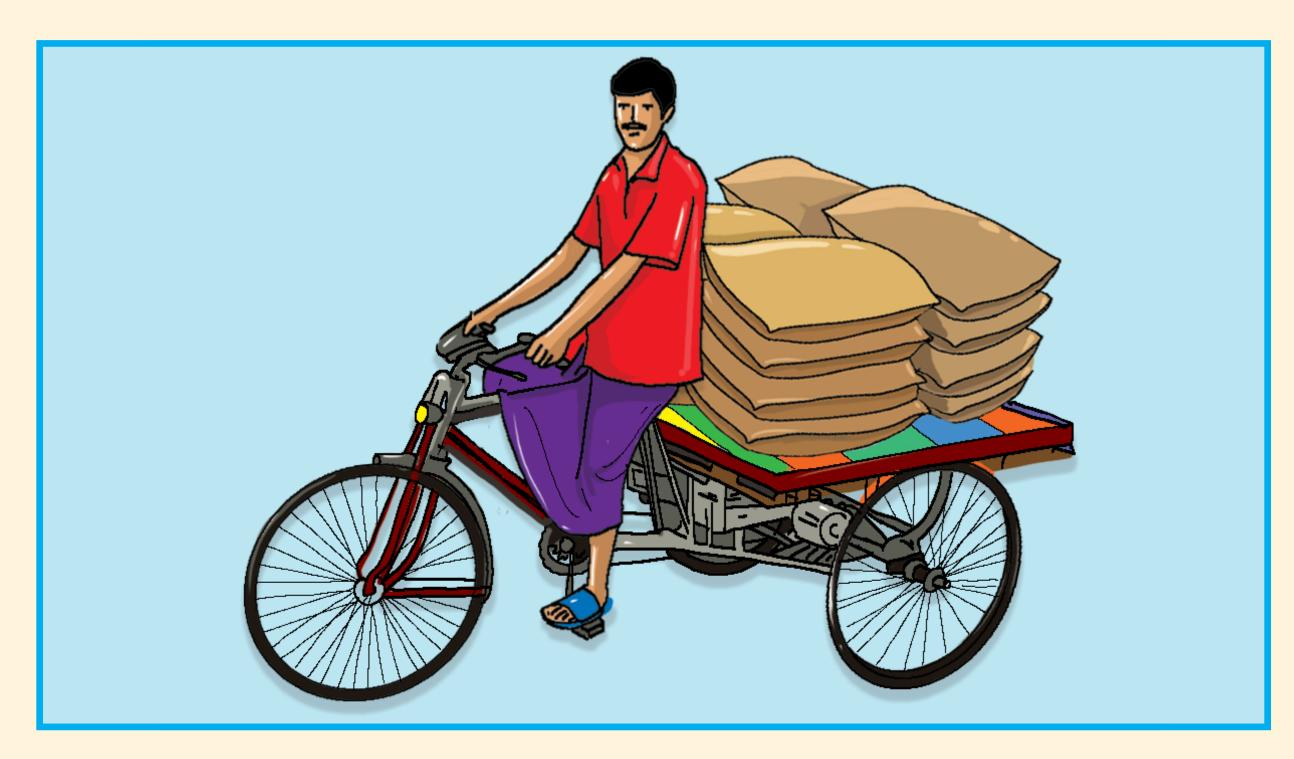




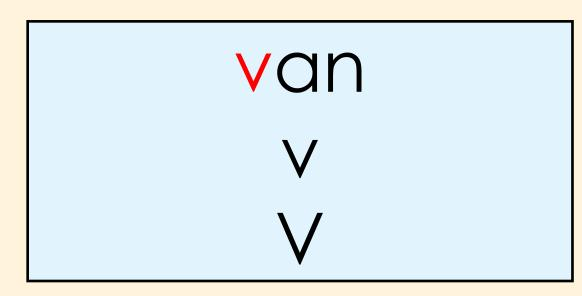
# Lesson 24

# Drivers

Name the letter and its sound.




My brother drives a van.

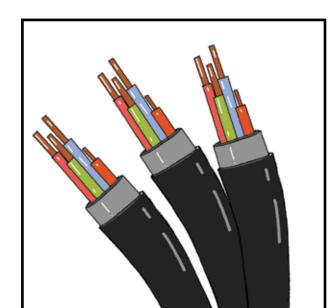












U	V	W	U	V	W
	<b>Y</b>	, , , , , , , , , , , , , , , , , , ,			












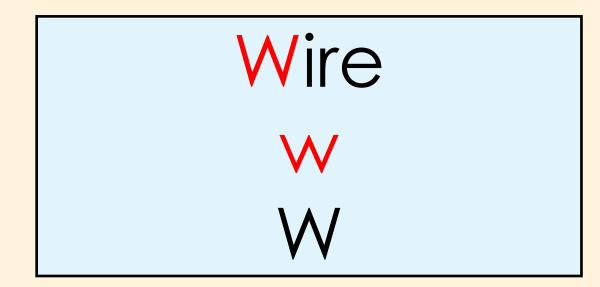



# Lesson 25 Electricians


#### Name the letter and its sound.




An electrician works with wire.























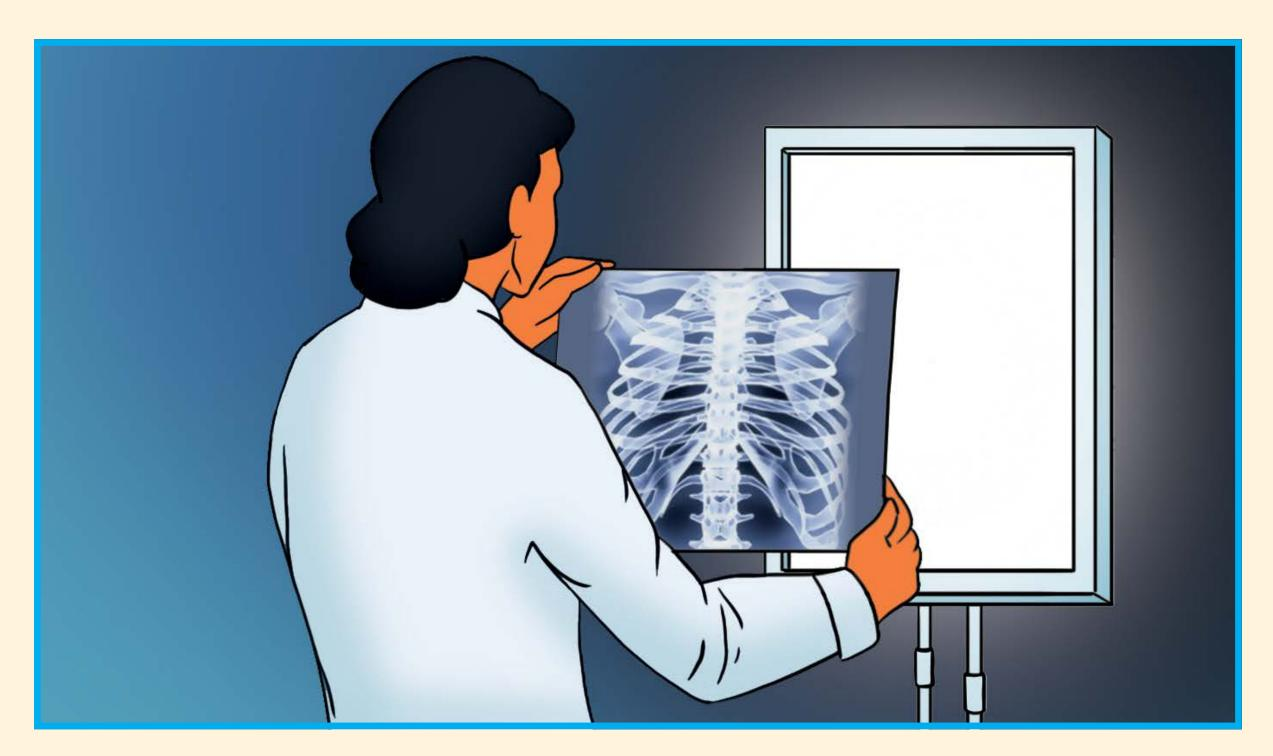






# Lesson 26 Health Workers

Name the letter and its sound.





The doctor looked at the x-ray.

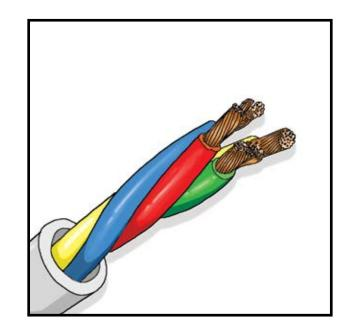
X-ray X X


#### Name the pictures and match them with the letters.











W X Y W X Y












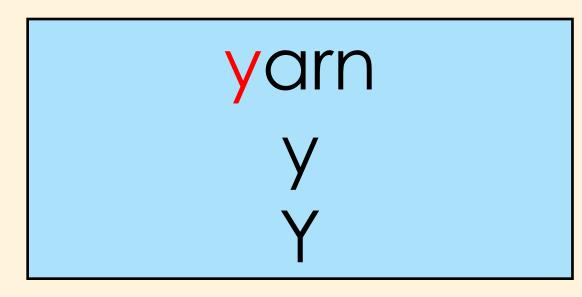



# Lesson 27 Yarn

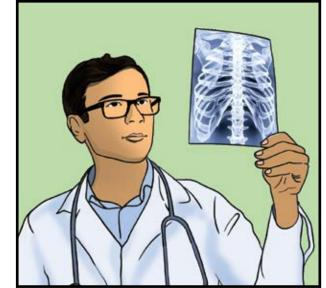
#### Name the letter and its sound.



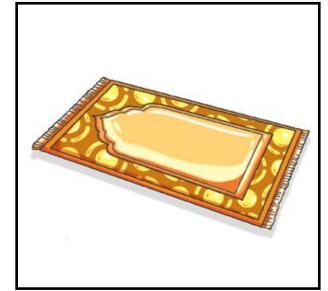
They make yarn mats.

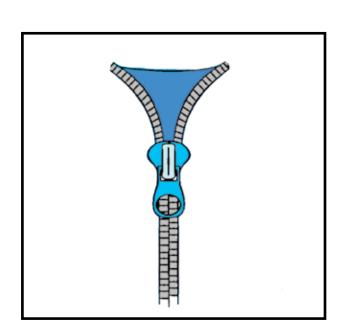




















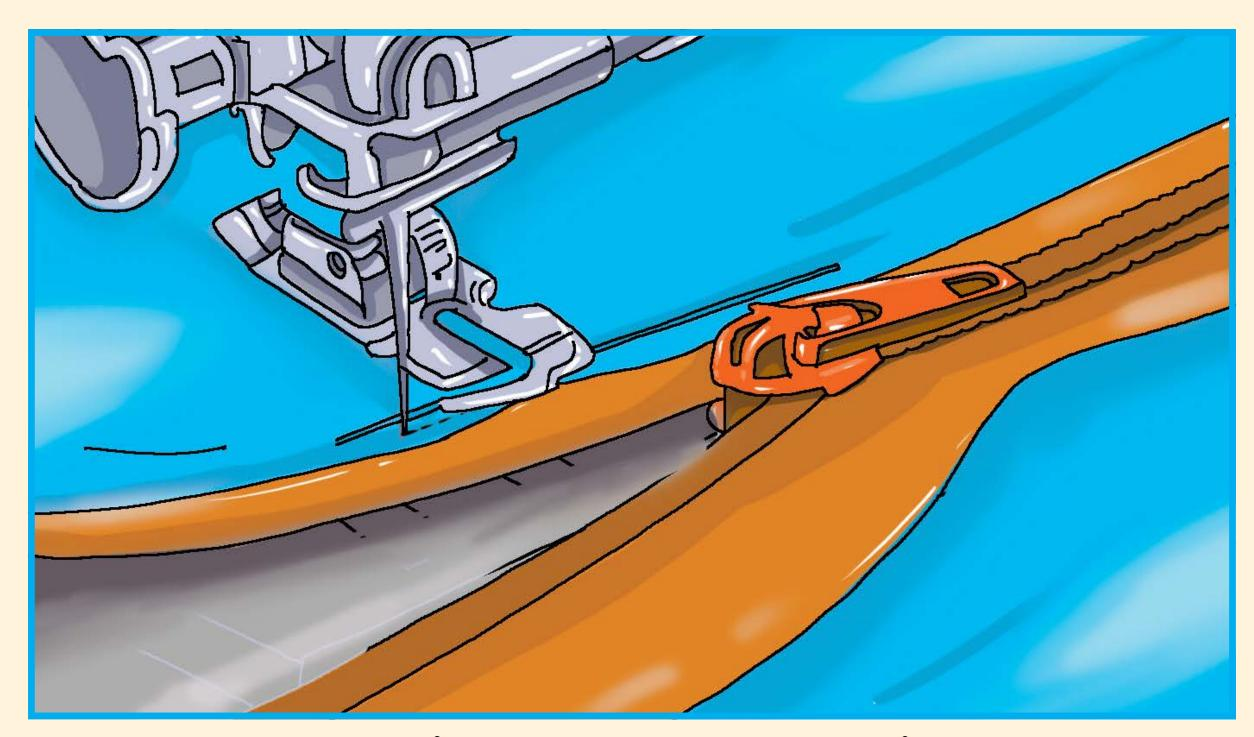




# Lesson 28

# Tailoring

#### Name the letter and its sound.




The tailor sewed a zipper.

zipper

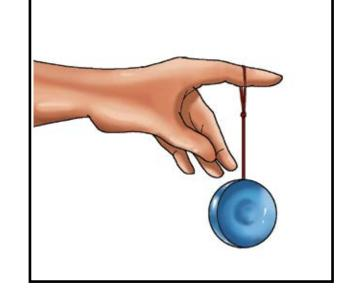
7

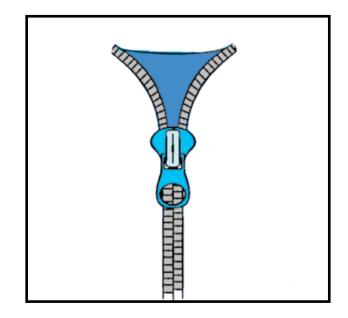
Z

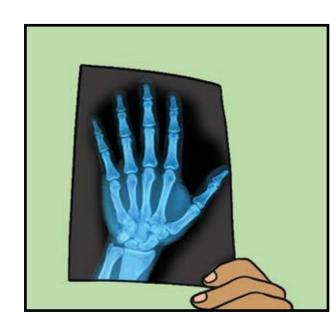
#### Name the pictures and match them with the letters.











X

Y

7

X

Y

Z














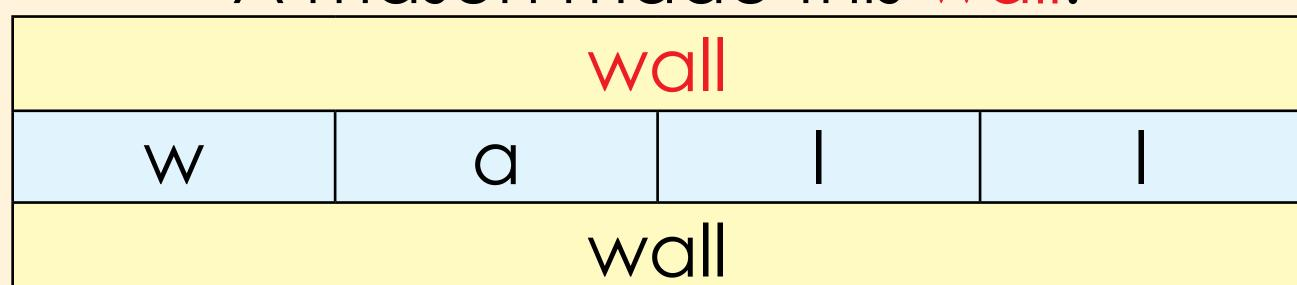
# Lesson 29

# Review

Name the letter and its sound.

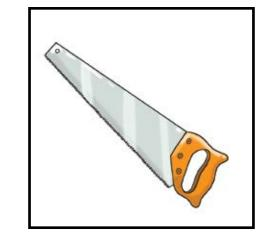



A mason made this wall.



#### Name the pictures and match them with the Letters.



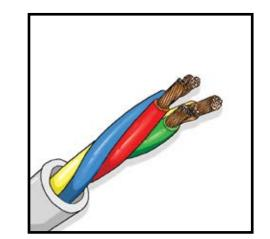





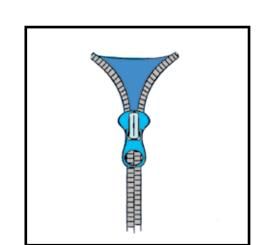


S T U V S T U V









W X Y Z W X Z













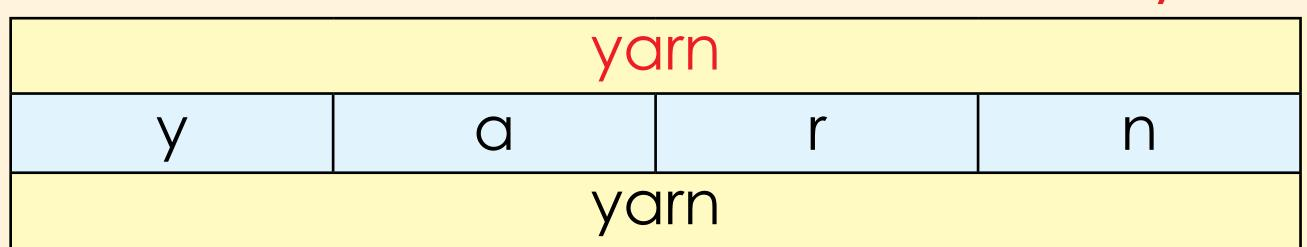
# Lesson 30

# Review


Name the letter and its sound.




Tailors sew with thread made from yarn.




## Name the pictures and match them with the Letters.








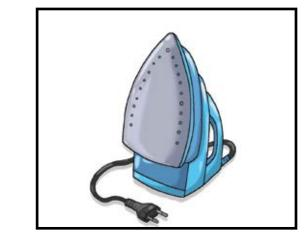





A B C D E a b c d e









FGHGHGHGHG













# Accelerated Adult Learning (Basic Literacy) Lesson 31-40 Flipchart














# Lesson 31 Measurement


#### Name the letter and its sound.

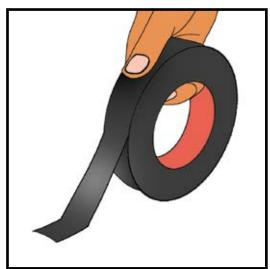


I use a tape to measure.

tape a A


#### Name the pictures and match them with the words.














cab hat bat gate tape rain













# Lesson 32 Safety First

#### Name the letter and its sound.




The meter is by the door.

meter

e

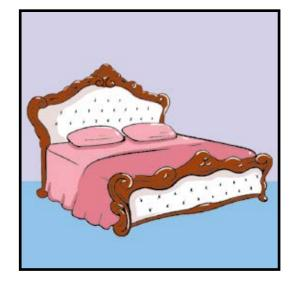
E

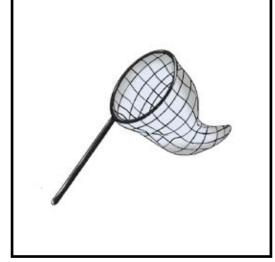
### Name the pictures and match them with the words.














bed net hen meter lever leaf













### Lesson 33 Natural Pesticides

Name the letter and its sound.



We protect our plants from insects.

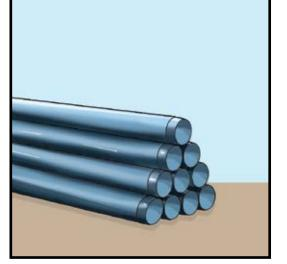
insects


### Name the pictures and match them with the words.


























### Lesson 34 Soap Making

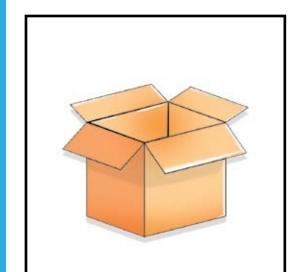
Name the letter and its sound.




We wash with soap.

SOAP


### Name the pictures and match them with the words.














olive	box	fox	rope	coat	soap













### Lesson 35 Flower Making

Name the letter and its sound.




I can make tulips with cloth.


tulips U

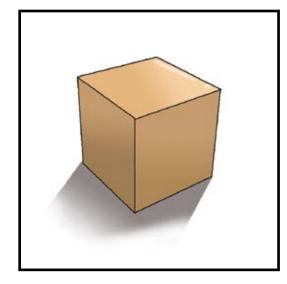
### Name the pictures and match them with the words.

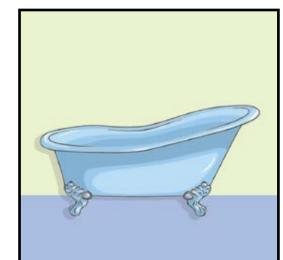












mug bud tub cube tulips ruler











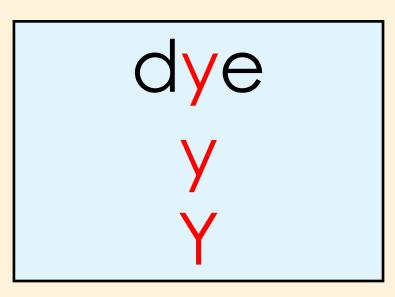


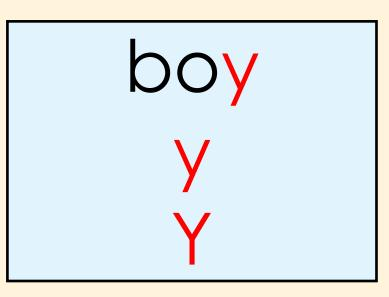
### Lesson 36 Natural Dyes

#### Name the letter and its sound.



I will dye a shirt for the boy.







### Name the pictures and match them with the words.














I IIV SITY YOTH TOY DOY HIYIOT	fly	shy	yarn	toy	boy	nylon
--------------------------------	-----	-----	------	-----	-----	-------













## Lesson 37 Selling Ornaments


Name the letter and its sound.

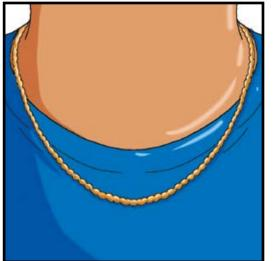



Mother gave me a chain.

chain ch CH


### Name the pictures and match them with the words.














chart chili chain fly dye boy













### Lesson 38 Photo Frames

#### Name the letter and its sound.




I have a frame for my photo.

photo PH

### Name the pictures and match them with the words.














photo

phone

chart chain

graph

chilli















# Lesson 39 Shapes

#### Name the letter and its sound.






The clock has a round shape.

shape sh SH

### Name the pictures and match them with the words.














shell shape shirt photo phone graph









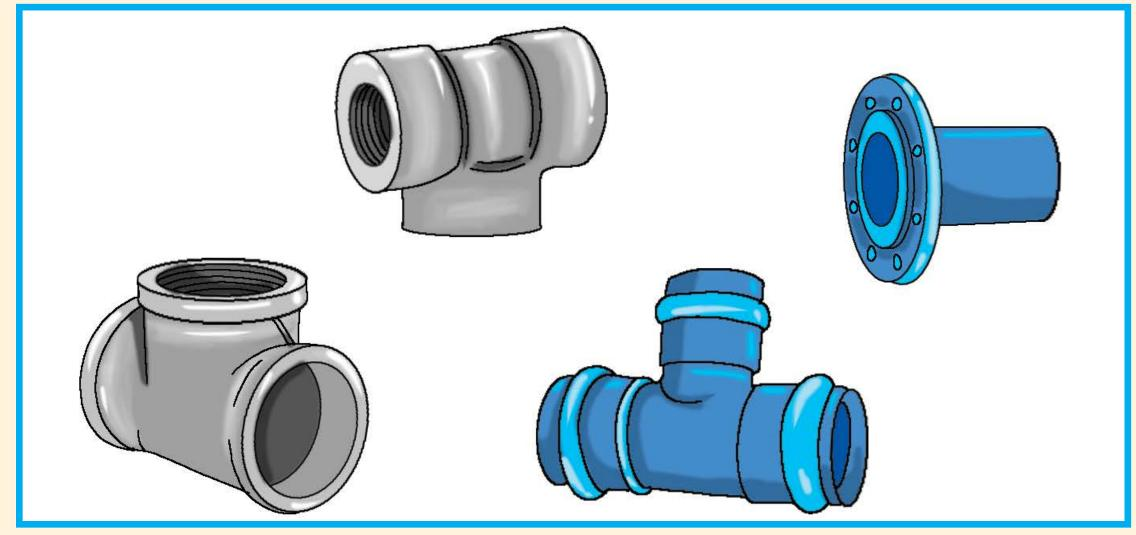




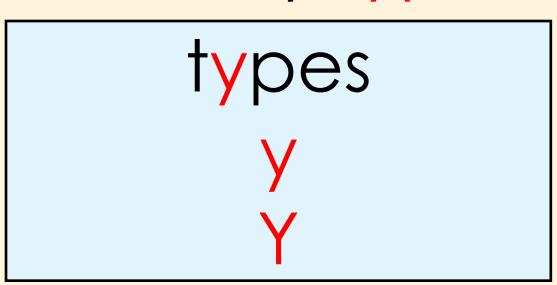
### Lesson 40

### Review

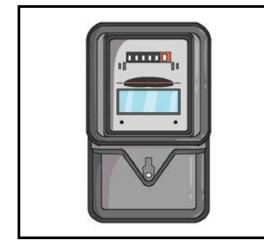
Name the letter and its sound.

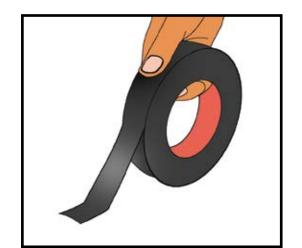



There are many types of pipes.





Name the pictures and match them with the words.















tape meter insects soap tulip









boy chain photo shape













# Accelerated Adult Learning (Basic Literacy) Lesson 41-50 Flipchart














### Lesson 41 Thin and Thick


#### Name the letter and its sound.




Mother uses thin and thick wool.


thin th TH


### Name the pictures and match them with the words.

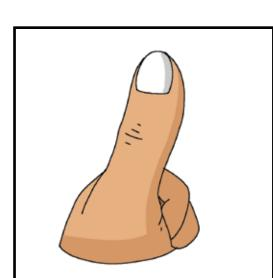












thick

thin

thumb

shape

shell

shirt













### Lesson 42 Mechanics

Name the letter and its sound.

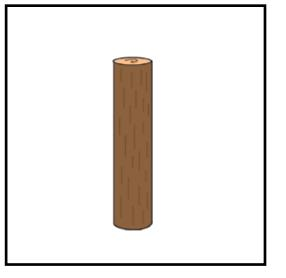



The van has three wheels.


wheels wh WH

### Name the pictures and match them with the words.














whale

wheat

wheel

thick

thir

thumb













# Lesson 43 Gender Equality

Name the letter and its sound.




I want to start a business.


business

b

B


### Name the pictures and match them with the words.














gel

gender

orange

gate

goat

garden













### Lesson 44 Small Businesses

#### Name the letter and its sound.





I want to start a business.

business

### Name the pictures and match them with the words.













bun

parper

|Dusiness| gender

gei







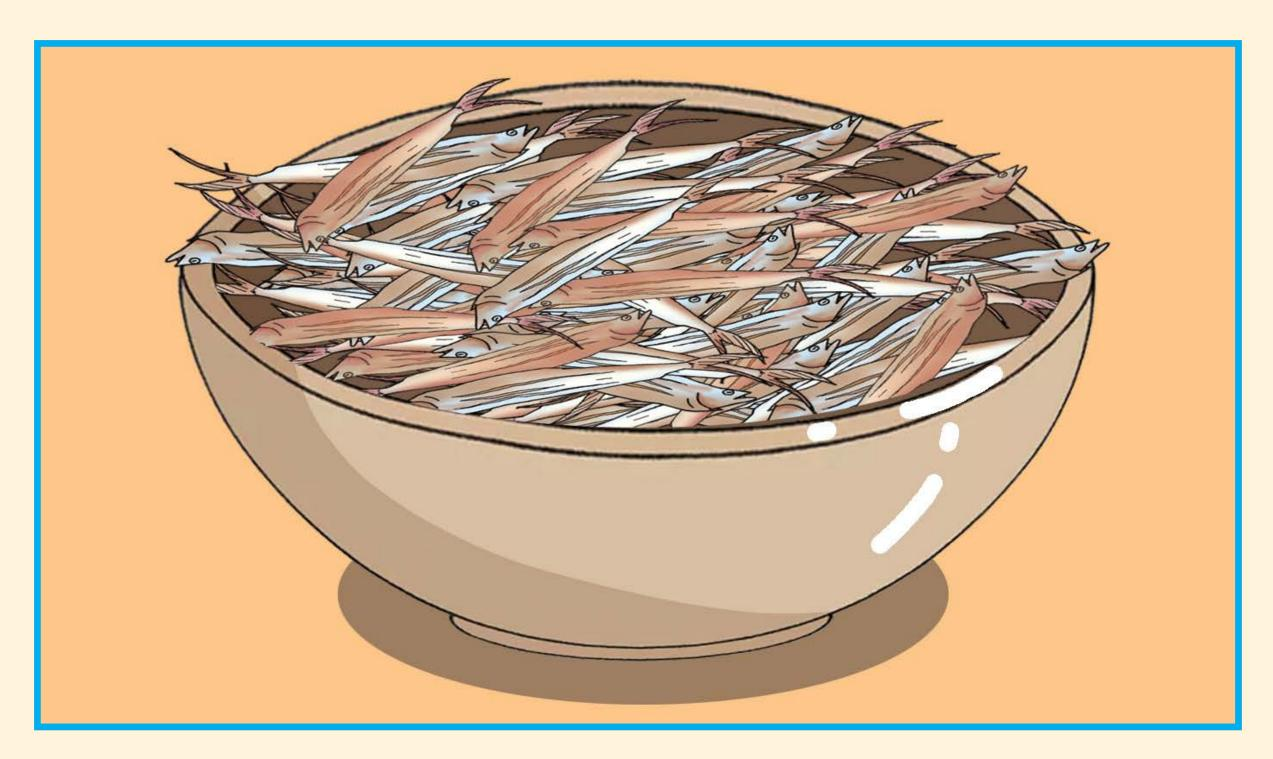






# Lesson 45 Buying and Selling


Name the letter and its sound.



My brother sells dry fish.


dry d D

### Name the pictures and match them with the words.














desk dry dress business bun barber







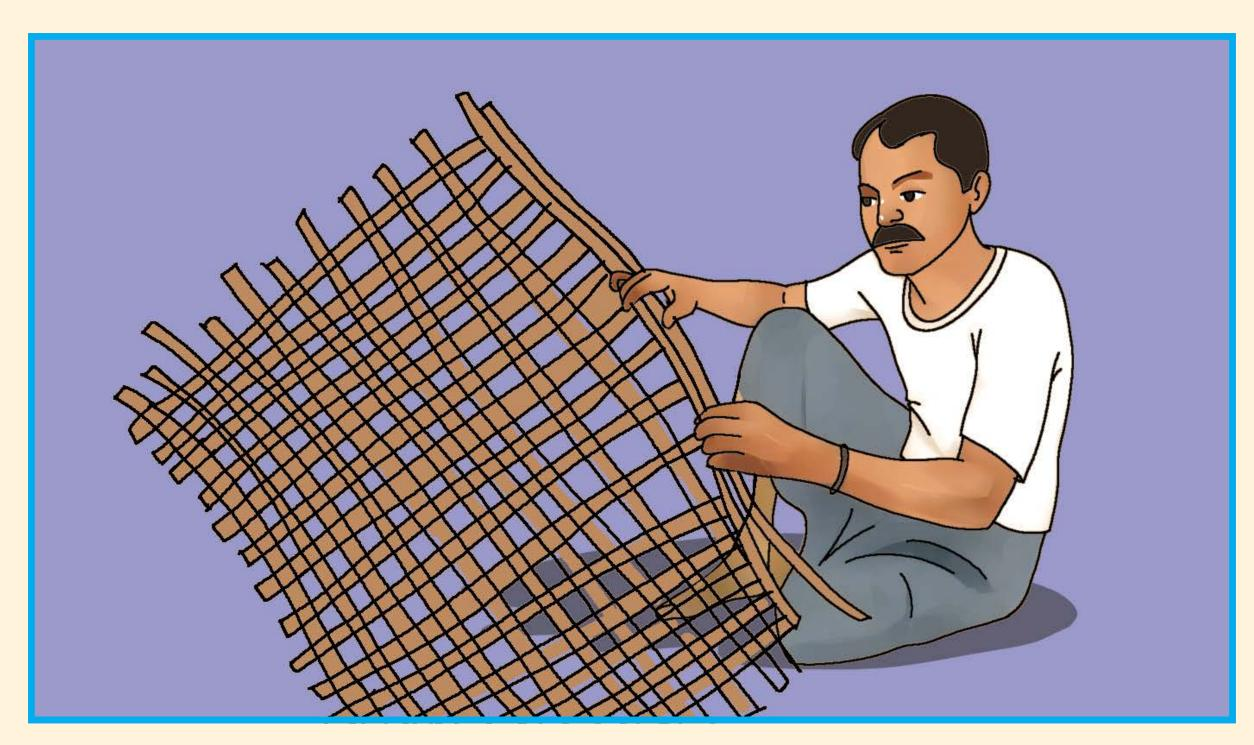






## Lesson 46 Bamboo


#### Name the letter and its sound.



I made a fence with bamboo.

fence f F

### Name the pictures and match them with the words.













farmer fence fruit dry dress desk














## Lesson 47 Making Houses

Name the letter and its sound.



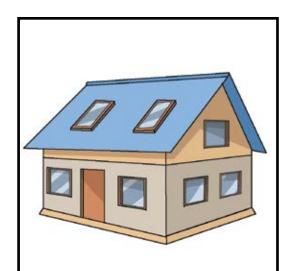
Father made a new house.


house


h

Н


### Name the pictures and match them with the words.













hat house hill fence farmer fruit













### Lesson 48 Seasonal Businesses

Name the letter and its sound.




I sell jackets in the winter.

jackets

### Name the pictures and match them with the words.














jelly jacket jeep house hat hill














### Lesson 49 First Aid Kits

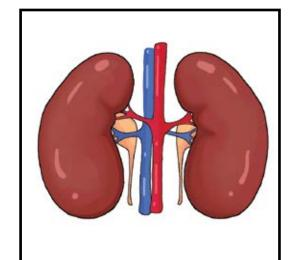
#### Name the letter and its sound.



She has a first aid kit.

kit k K


### Name the pictures and match them with the words.














kit kid kidney jelly jacket jeep
----------------------------------













### Lesson 50

### Review


Name the letter and its sound.



Brother cut tomatoes into thick slices.

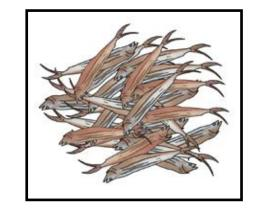
thick th TH


### Name the pictures and match them with the words.







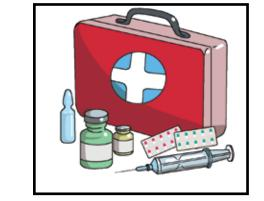


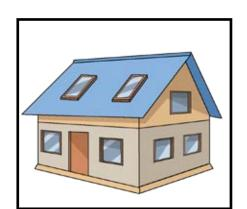


thin wheel gender business dry fish









fence house jacket kit













# Accelerated Adult Learning (Basic Literacy) Lesson 51-60 Flipchart













# Lesson 51 Lamp Making

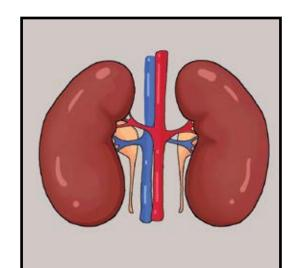
Name the letter and its sound.




Sister made a lamp.


lamp L

### Name the pictures and match them with the words.














leaf lamp ladder kit kid kidney













# Lesson 52 Pottery

#### Name the letter and its sound.

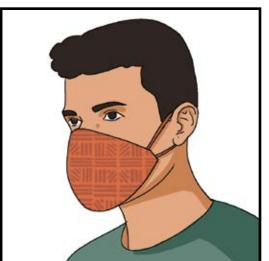


I like mugs made of clay.


mugs m

#### Name the pictures and match them with the words.














mask

market

mugs

lamp

ladder

leaf













### Lesson 53 Bead Necklaces

Name the letter and its sound.




Asma made a bead necklace.

necklace

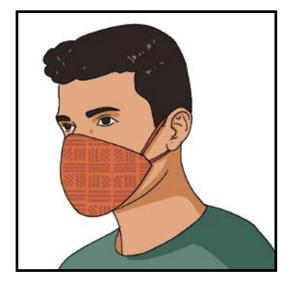
n

V

### Name the pictures and match them with the words.

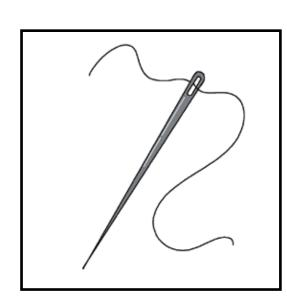












needle

necklace

nail

mask

market

mugs













## Lesson 54 Handmade Quilts


Name the letter and its sound.



My mother made a quilt.


quilt qu QU

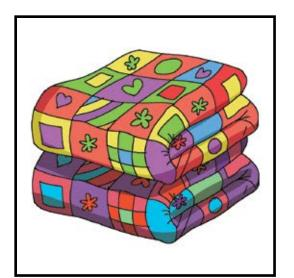
### Name the pictures and match them with the words.

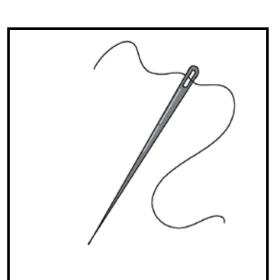












quail

queen

quilt

necklace

needle

nail







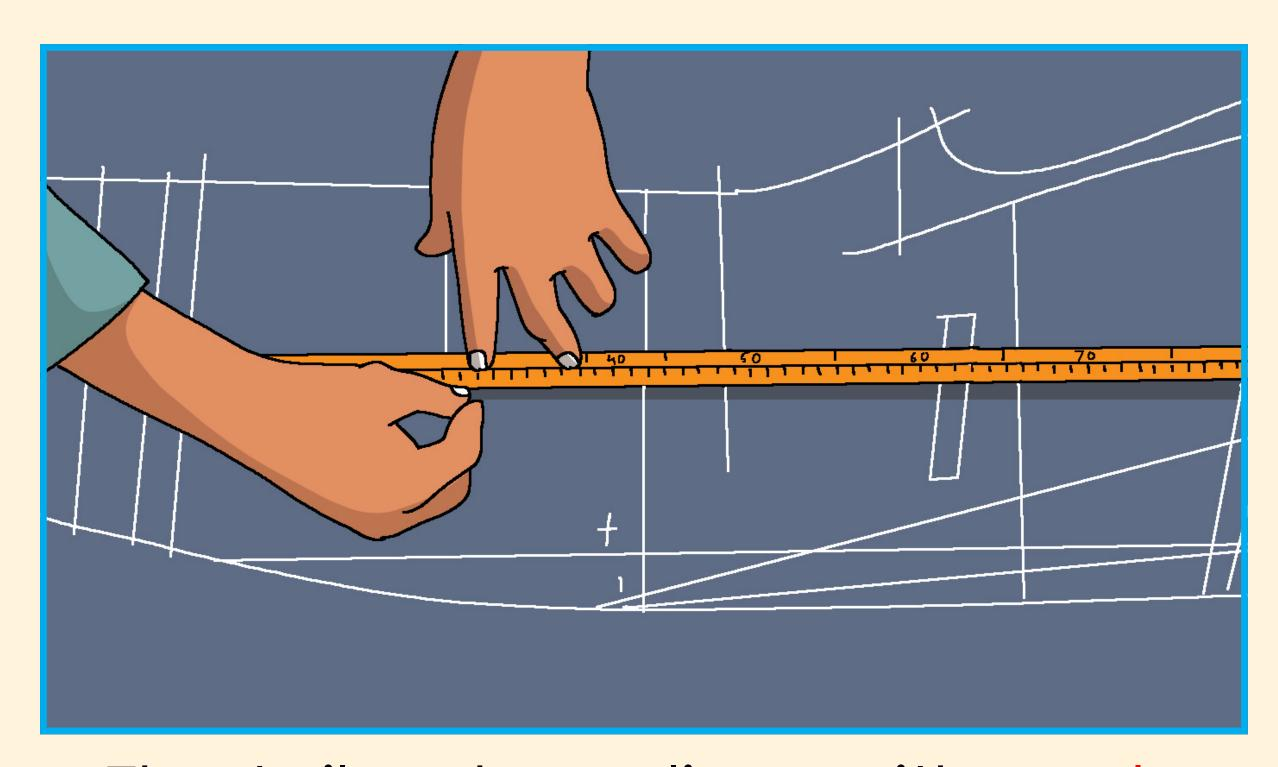






# Lesson 55 Drawing

#### Name the letter and its sound.



The tailor draws lines with a ruler.


ruler r R

#### Name the pictures and match them with the words.













rain

ruler

roof

quail

queen

auilt












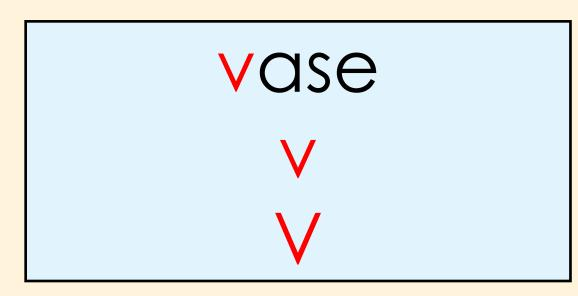


### Lesson 56 Vase Making

#### Name the letter and its sound.



I like to paint on a vase.



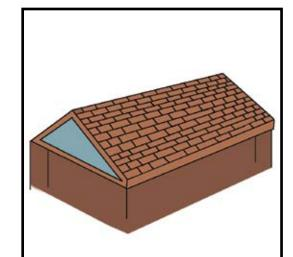
### Name the pictures and match them with the words.

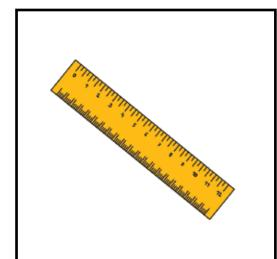












vase

vest

violin

ruler

rain

roof







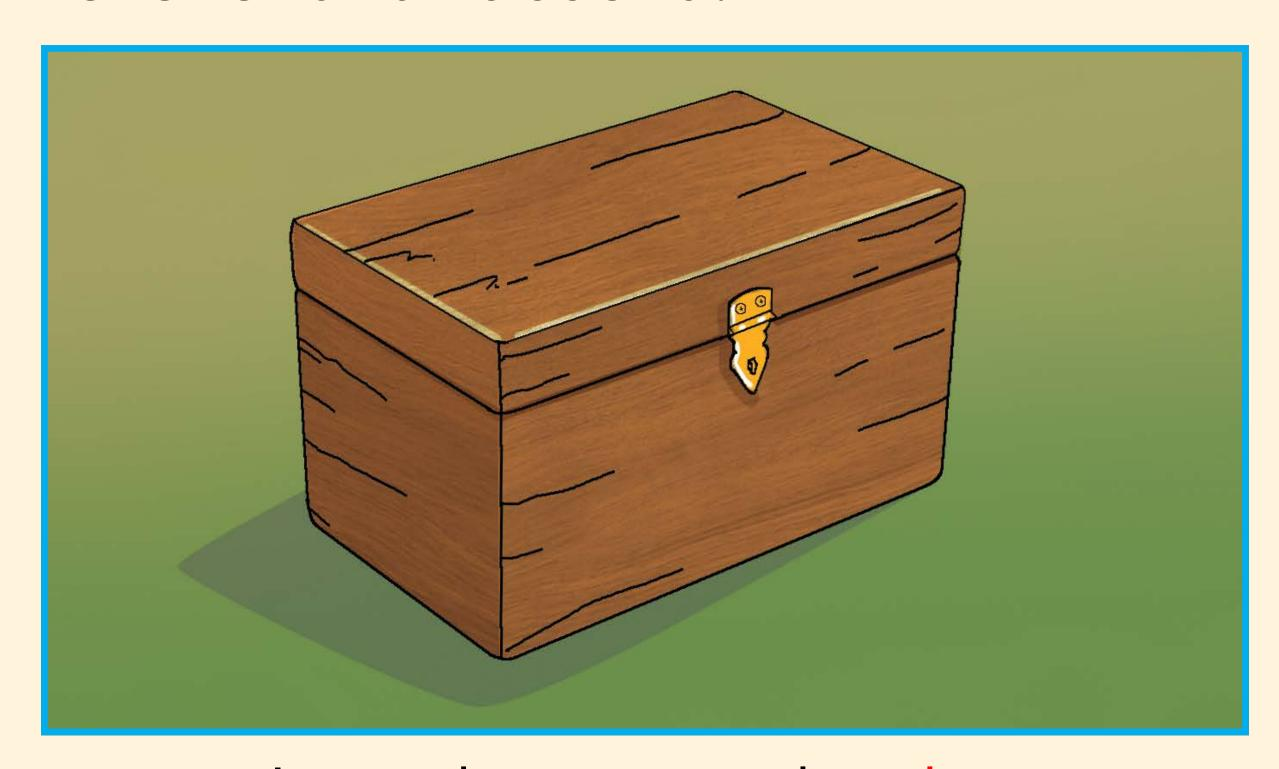






### Lesson 57 Wooden Goods

#### Name the letter and its sound.



I made a wooden box.

box X

### Name the pictures and match them with the words.

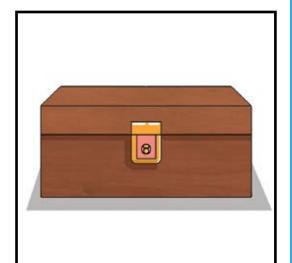












x-ray

box

axe

vase

vest

violin














## Lesson 58 Sewing Machines

#### Name the letter and its sound.




My mother did zigzag sewing.

zigzag

Z

Z


### Name the pictures and match them with the words.













zebra

zigzag

zipper

axe

x-ray

box









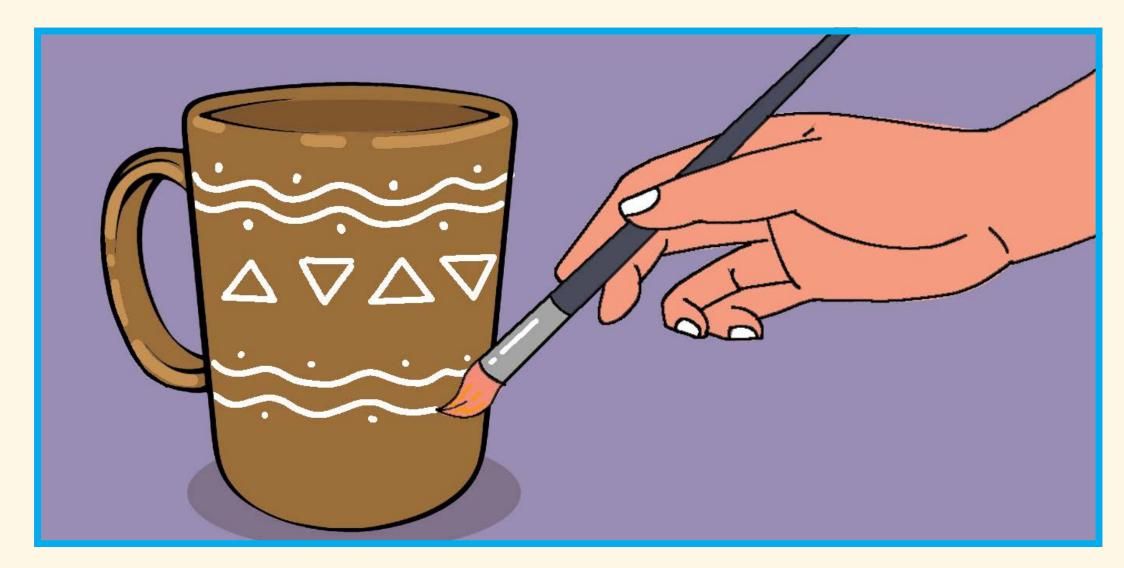




### Lesson 59

### Review

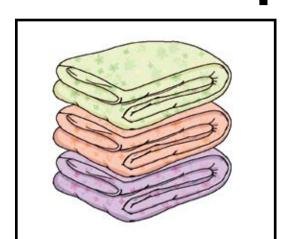
Name the letter and its sound.




My father painted on the mug.

mug m M

### Name the pictures and match them with the words.











lamp quilt necklace mug









zigzag vase box ruler














### Lesson 60

### Review

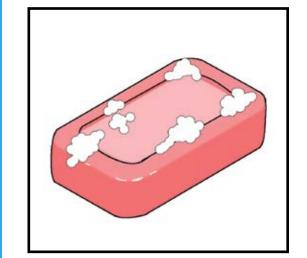
Name the letter and its sound.

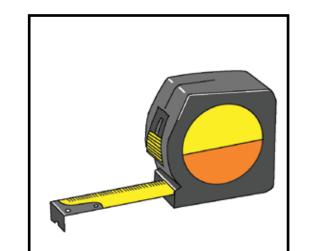


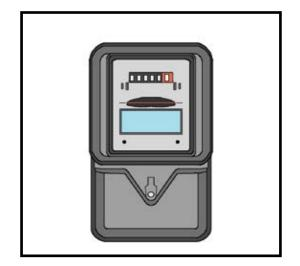
We have a quilt shop.


quilt qu QU


### Name the pictures and match them with the words.












meter insects soap tulips tape







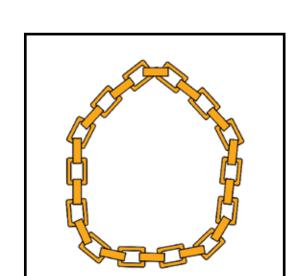


photo chain shape dye













# Accelerated Adult Learning (Basic Literacy) Lesson 61-70 Flipchart













### Lesson 61 Using a Calendar

#### Read the sentence.



The shop is open seven days a week.

days

week

### Name the pictures and match them with the words.













shopkeeper potter tailor fisherman carpenter weaver

### Read the days of the week.

Sunday	Monday	Tuesday	Tuesday
Thursday	Friday	Saturday	













# Lesson 62 Working Days

Read the sentence.




I am working today and will have a rest tomorrow.

today

tomorrow

### Name the pictures and match them with the words.













potter tailor carpenter cook welder barber













## Lesson 63 Keeping Accounts

Read the sentence.





The shopkeeper made a profit yesterday.

yesterday

#### Name the pictures and match them with the words.













cook welder barber painter mason driver













# Lesson 64 Working Hours


Read the sentence.



Noman is at home today.


at home

#### Name the pictures and match them with the words.













painter mason driver roofer plumber poultryman













### Lesson 65 Vaccinations


Read the sentence.



I am in the clinic today.

am

### Name the pictures and match them with the words.













roofer plumber poultryman farmer gardener electrician













# Lesson 66 Tailor

#### Read the sentence.




Asma went to the tailor yesterday.

tailor

yesterday


### Name the pictures and match them with the words.














farmer gardener electrician fisherman jeweller craftsperson







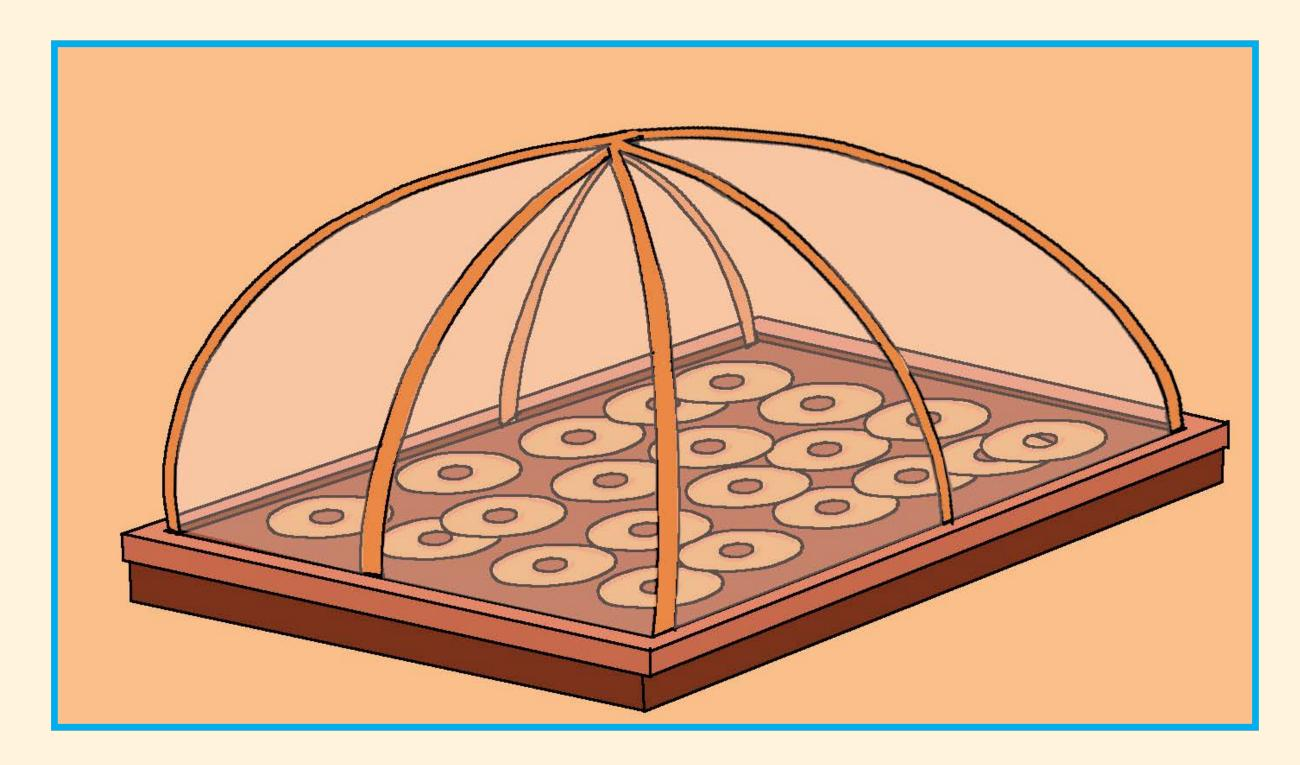






# Lesson 67 Drying Fruit

#### Read the sentence.




They will dry the fruit tomorrow.

will dry


tomorrow

#### Name the pictures and match them with the words.














electrician | craftsperson | jeweller | baker | mason | barber













# Lesson 68 Storing Dry Food

#### Read the sentence.



We sell dry food in the market.

sell

market

#### Name the pictures and match them with the words.













baker

mason | barber | concreter

food processor mechanic













# Lesson 69 Jeweller

#### Read the sentence.




Hazera went to a jeweller yesterday.

jeweller yesterday


### Name the pictures and match them with the words.













mechanic

food processor

concreter

tea seller

carpenter

health worker














# Lesson 70

# Review

#### Read the sentence.



The plumber fit the pipes yesterday.

plumber

fit

#### Name the letter and its sound.











carpenter

barber

electrician

craftperson

plumber









tailor

health worker

machanic

food processor













# Accelerated Adult Learning (Basic Literacy) Lesson 71-80 Flipchart













# Lesson 71 Barber

#### Read the sentence.




All twelve months I make jute goods.

tweleve


months

### Name the pictures and match them with the words.













rak bag table basket mat cage














# Lesson 72 Barber

#### Read the sentence.




Rahim went to the barber last month.

barber

last

#### Name the pictures and match them with the words.














bag

basket

mat

scissors

mirror

apron














# Lesson 73 Furniture Shop

#### Read the sentence.



Setara will start a shop for wooden goods.

start shop

### Name the pictures and match them with the words.













scissors mirror apron chair table almirah







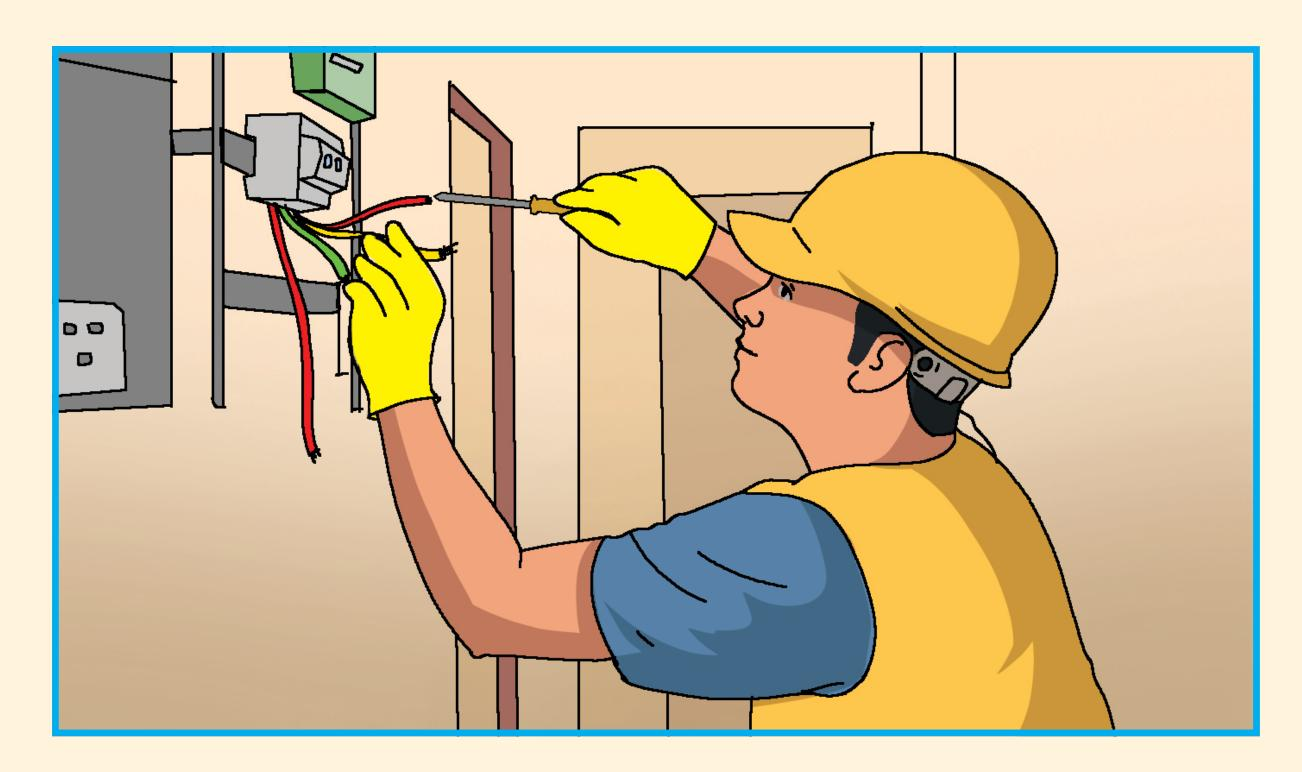






# Lesson 74 House Wiring

#### Read the sentence.

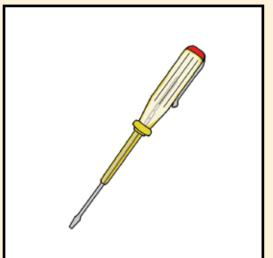


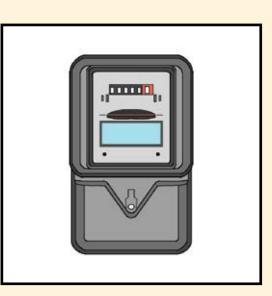
An electrician wired my new house.

electrician wired house


# Name the pictures and match them with the words.













chair table almirah meter tester wire













# Lesson 75 Community Health Worker

#### Read the sentence.

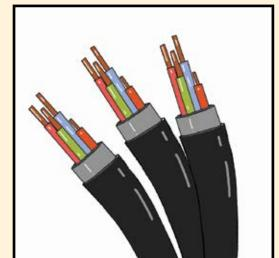


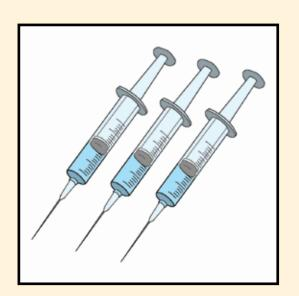
My sister is a health worker.

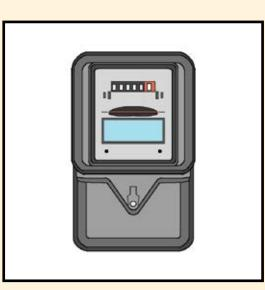
sister health worker

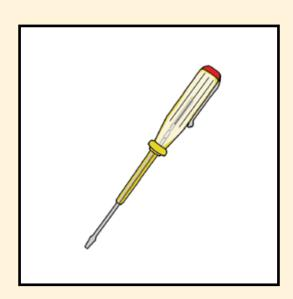
### Name the pictures and match them with the words.

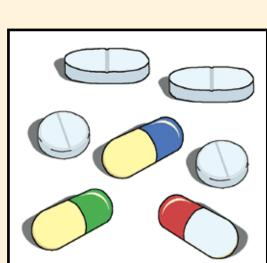












meter tester wire tablet blood syringe














# Lesson 76 Bricklayer

#### Read the sentence.

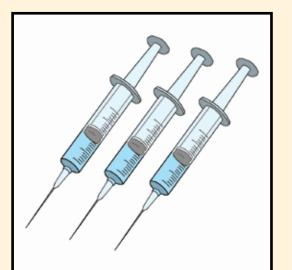


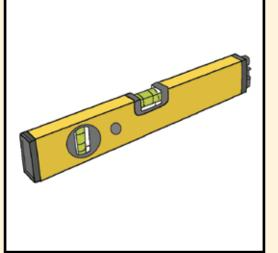
A bricklayer made the walls.

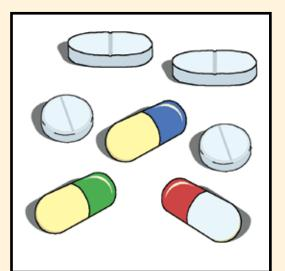
bricklayer

walls

### Name the pictures and match them with the words.

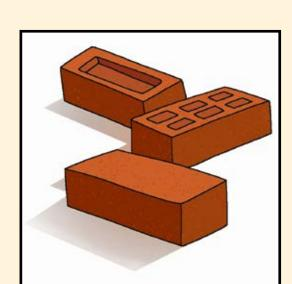












tablet blood syringe brick cement level







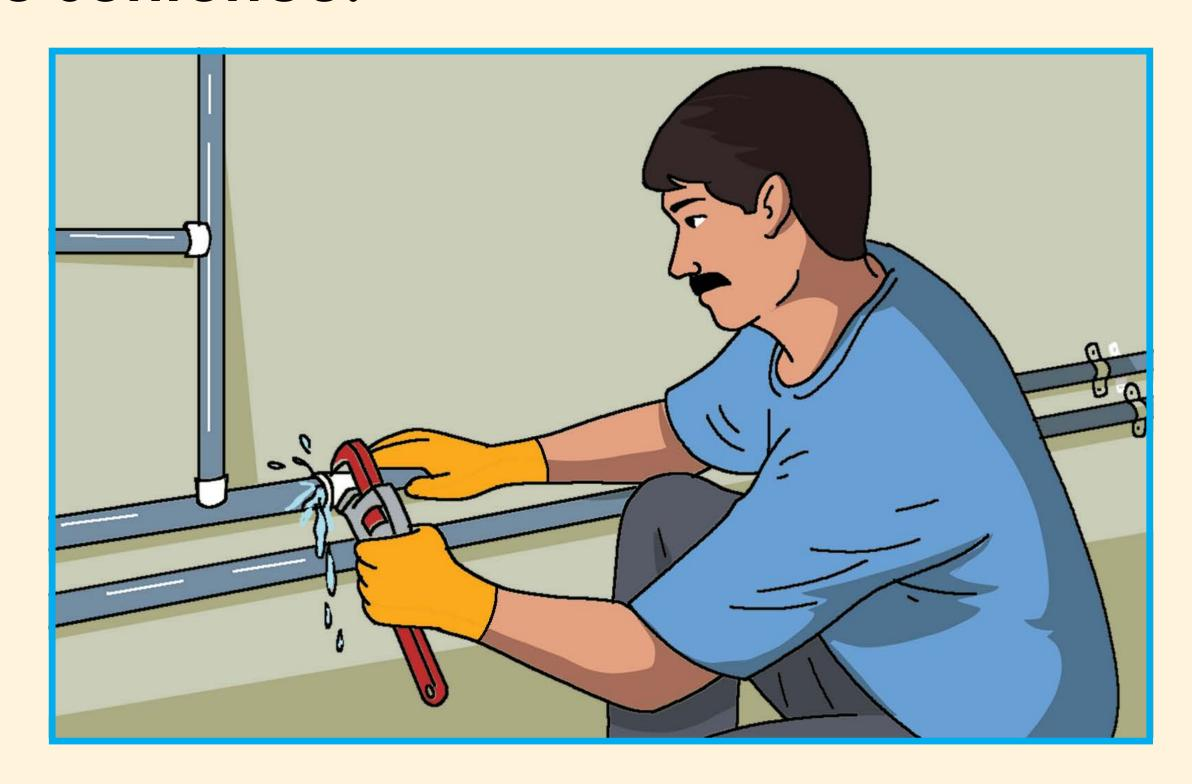






# Lesson 77 Pipe Repair

#### Read the sentence.



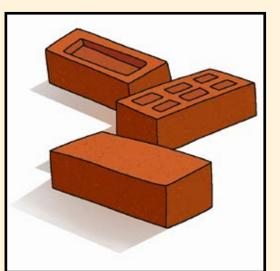
The plumber will fix the leaking pipe.

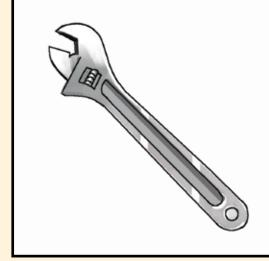
plumber fix leaking

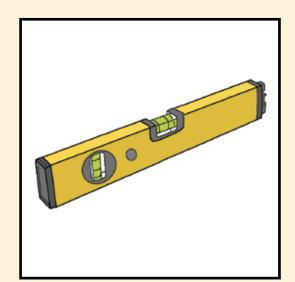
### Name the pictures and match them with the words.













brick cement level hacksaw pliers wrench













# Lesson 78 Making Clothes

#### Read the sentence.



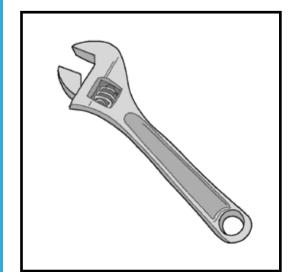
Janu makes lots of different clothes.


lots

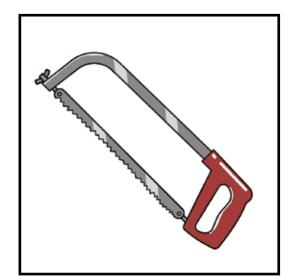
different

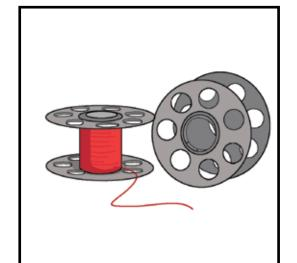
clothes


### Name the pictures and match them with the words.

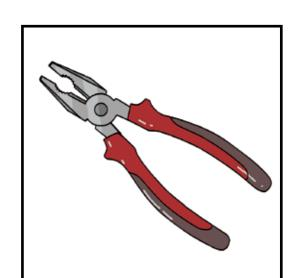












hacksaw pliers wrench	frock bobbin salwar
-----------------------	---------------------














# Lesson 79 Use of Gas Cylinders

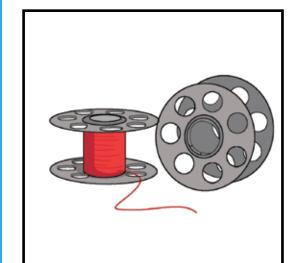
#### Read the sentence.




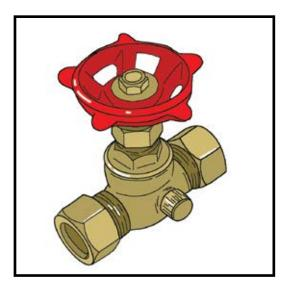
The use of gas cylinders saves trees.

gas cylinders trees

### Name the pictures and match them with the words.

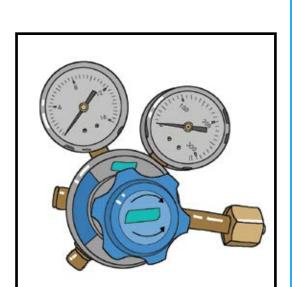












frock bobbin salwar valve re	egulator stove
------------------------------	----------------













# Lesson 80

# Review

#### Read the sentence.



I sell peanuts in packets in the market.

sell


peanuts


packets

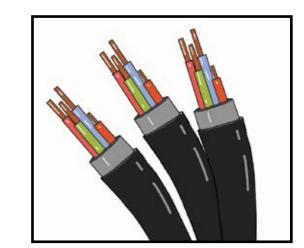
### Name the pictures and match them with the words.



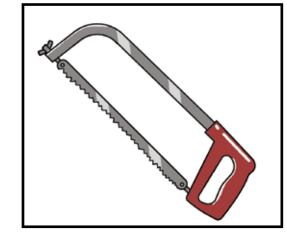


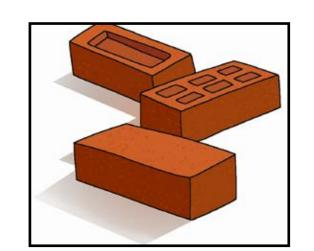






bag scissors almirah wire blood









brick wrench hacksaw stove



